The Government has announced (https://www.parliament.uk/business/publications/written-questions-answersstatements/written-statement/Commons/2020-03-23/HCWS176/) that it will not publish any school or college level educational performance data based on tests, assessments or exams for 2020, and has outlined <u>accountability arrangements</u> (https://www.gov.uk/government/news/teacher-assessed-grades-for-students) for 2020/21. Further information on what this means for the way school and college accountability will operate for 2019/20 and for 2020/21 can be found <u>here.</u> (https://www.gov.uk/government/publications/coronavirus-covid-19-school-and-college-performance-measures)

St Wilfrids Catholic Primary School (URN: 106509)

Key stage 2

This is revised data for 2018/19.

Progress in reading, writing and maths

Reading

Number of pupils = 31

Number of pupils = 31

Pupils with adjusted scores = 2

Writing

Pupils with adjusted scores = 1

Average -1.17

Confidence interval -3.3 to 1.0

Average -0.87

Confidence interval -2.9 to 1.1

Maths

Number of pupils = 31

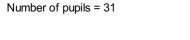
Pupils with adjusted scores = 1

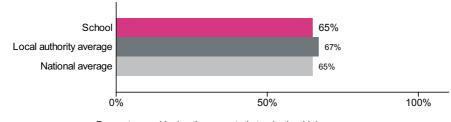
Average 0.40

Confidence interval -1.5 to 2.3

Reading, writing and maths combined

Percentage of pupils achieving the expected standard or higher

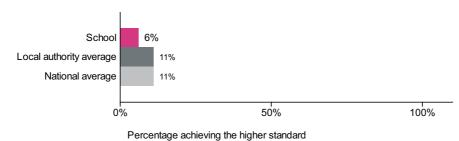




Percentage achieving the expected standard or higher

Percentage of pupils achieving the higher standard

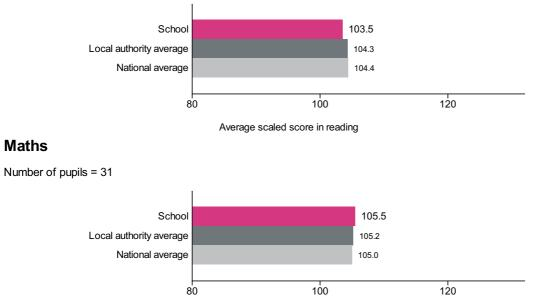
Number of pupils = 31



Average scaled score in:

Reading

Number of pupils = 31



Average scaled score in maths