

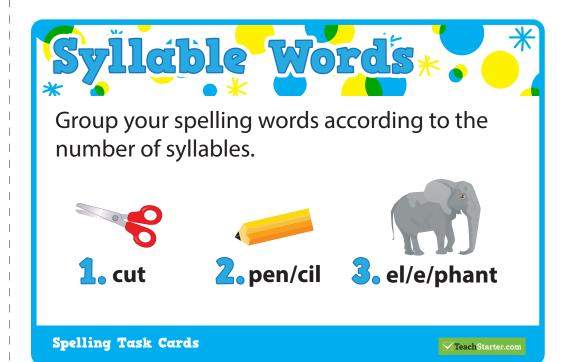
Write your spelling words in order from the least amount of syllables to the most. Words with the same number of syllables should be in alphabetical order.



bas/ket/ball

Spelling Task Cards







Write as many words as you can that rhyme with each of your spelling words.







bee

tree

free

Spelling Task Cards

TeachStarter.com



Skip and spell one of your spelling words at the same time! With each jump, say the next letter in your spelling word. How many times can you spell your spelling word before you stop skipping?

Spelling Task Cards



Use playdough/pipe cleaners/wool to build your spelling words. Shape each letter in the word.



Spelling Task Cards





Use magazines or newspaper to cut out the letters you need to spell your spelling words. Stick them into your book.



Spelling Task Cards

TeachStarter.com



Make a book of your spelling words. Fold some pieces of A4 paper in half and staple them together down the fold. Write your words, use them in a sentence and draw a picture for each word.

elephant

runk and said goodbue to

Spelling Task Cards



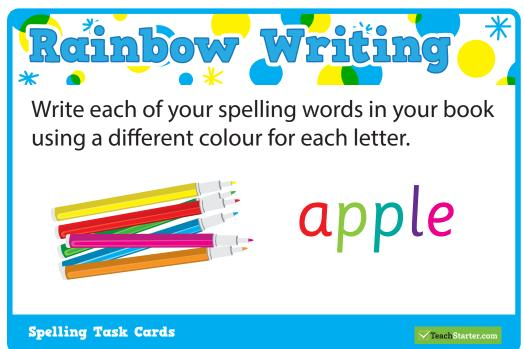


Using your spelling words, count how many As, Bs, Cs etc you have in your list. Order them from the least amount to the most.

Letters in my spelling list	Number
A	45
В	3
C	6
D	14
E	67













Write your spelling words forwards and then backwards.





cat

tac

Spelling Task Cards





Using a container of water and a paintbrush, paint each of your spelling words on the concrete. See how many times you can write your spelling words before the first word dries.



Spelling Task Cards

TeachStarter.com



Carefully search the gardens to find sticks, leaves, twigs etc to make the letters of your spelling words.



Spelling Task Cards





Carefully spread some sand out on your page. Spell each of your spelling words one at a time by tracing them in the sand.



Spelling Task Cards



Write your spelling words on a piece of paper using a candle or a white crayon. Paint over the paper to reveal your spelling words.




Spelling Task Cards





Draw letter boxes for each of your spelling words. Box the shape of short, tall and tail letters and then write the words in your boxes.



Spelling Task Cards

√TeachStarter.com



Write each of your spelling words using dots.



Spelling Task Cards





With a partner, take turns to trace letters or words on your partner's back and let them guess what word you are spelling.



Spelling Task Cards



On a sheet of paper, write your spelling words in different directions, filling up the whole sheet. Use different colours and types of writing for each word.



Spelling Task Cards





Write your words in alphabetical order.

after again baby clean laugh myself

Spelling Task Cards





Write your words in reverse alphabetical order – starting from Z through to A.

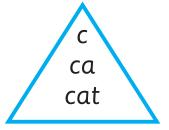
zoo yes white pretty best

Spelling Task Cards





Use your words to make spelling pyramids by adding one letter each time.



Spelling Task Cards



Write your spelling words in colourful bubble writing.

bybble

Spelling Task Cards





Write a tongue twister for each of your spelling words.

Big <u>brown</u> bears buy berry bubblegum.



Spelling Task Cards

TeachStarter.com



Write your spelling words once with your left hand and once with your right hand.





Spelling Task Cards





Group your spelling words into nouns, adjectives, verbs, adverbs etc.

brown	ask	house
fast	jump	bear
little	play	apple

verbs

Spelling Task Cards

adjectives



nouns



Search for spelling words or words within words in your class novel/book you are currently reading.



Spelling Task Cards





Write a TV commercial for a product of your choice using as many spelling words as you can.

•••

Spelling Task Cards

TeachStarter.com



Create a cartoon strip using as many spelling words as you can.



Spelling Task Cards





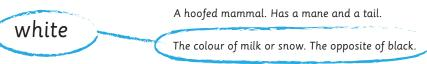
Write your words, definitions and sentences on a piece of paper. Swap sheets with a partner and ask them to spell the word. You can ask for the definition or the word used in a sentence.







List your spelling words in boxes on the left side of your paper and then write the definitions of each word on the right side, in random order. See if a partner can match the words and definitions correctly.



Spelling Task Cards





Write a true or false statement explaining/ relating to each of your spelling words. Swap your words with a partner and see if they can correctly identify if the statement is true or false.



Write each of your spelling words, jumbled

up, on the left side of your page. Swap with a

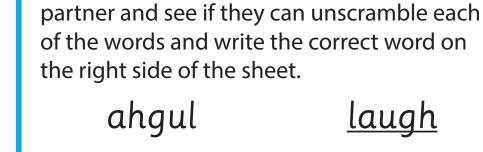
Spelling Task Cards

✓ TeachStarter.com



Write a piece of dialogue between characters of your own creation. See how many spelling words you can use in the conversation. Use quotation marks and underline each spelling word.

> Greg: Walks to Dragon and says 'It's time to save the city!'



Spelling Task Cards



ahgul



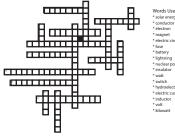


In pairs, write a piece of text using each other's words. Spell them incorrectly, swap pieces of text and then correct the spelling of your words.

Spelling Task Cards







Spelling Task Cards

TeachStarter.com



Search through old magazines or newspapers to find as many spelling words as you can.

Cut them out.

again

baby

clean

Spelling Task Cards





With a partner, act out something that starts with the letters in your spelling words.

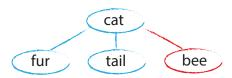
The person guessing has to put all of the letters to guess the word you were spelling.







For each of your spelling words, write four words. One is your spelling word, two relate to your spelling word and one is the odd word out that doesn't fit with the other two.



Spelling Task Cards





Spelling Task Cards

▼ TeachStarter.com



Use a dictionary to find the definition and write a sentence for each of your spelling words.



Write a sentence using as much alliteration as you can.

The sizzling sun shone brightly in the beautiful blue sky above the farm. The friendly farmer fed his four chirping chickens corn.



Spelling Task Cards







Write a sentence for each of your spelling words.



Spelling Task Cards





Write a story using as many words as you can. Underline each of your spelling words.



The <u>elephant</u> packed its trunk and said <u>goodbye</u> to the circus.

Spelling Task Cards

✓ TeachStarter.com



Sort the words on your spelling list into three different categories of your choice.


colours	actions	animals
brown	ask	horse
white	jump	bear
blue	play	cat

Spelling Task Cards





Create your own word search using all the words on your spelling list.



always made because know found laugh green much gave down





Write out your spelling words using your very best cursive handwriting.

elephant

Spelling Task Cards





Make a list of as many smaller words as you can find from your spelling list.

please try pretty get together rat

Spelling Task Cards





Write a letter to a friend. Use as many of your spelling words in your letter as you can.



Spelling Task Cards





Write a code using numbers to represent each of your spelling words.

A B C D E F G H I J K L M N O P Q R S T U V W X Y Z 16 17 18 19 20 21 22 23 24 25 26 1 2 3 45 67 8 9 10 11 12

laugh 24 16 7 21 22





Write your spelling words in a poem. You can choose any type of poem that you like.

Acrostic

Freely swimming
In the ocean
Schooling together
Hiding in coral



Let's fly to the moon, Just before noon. Our rocket blasts off, We'll get there soon.

Let's fly to space, Off we race! To Jupiter or Mars, Or some other place.



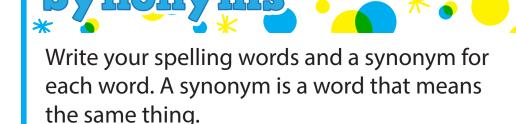
In the twilight rain (5 syllables) these brilliant-hued hibiscus - (7 syllables A lovely sunset (5 syllables)

 ${\sim}\,Bash\overline{o}$



Spelling Task Cards





play



fun

Spelling Task Cards

TeachStarter.com



Write your spelling words and an antonym for each word. Antonyms are words that have the opposite meaning.

laugh



cry









Write the value of each of your spelling words using these Scrabble tiles.

A, B, C, D, E,
F, G, H, I, J,
K, L, M, N, O,
P, Q, R, S, T, U,
V, W, X, Y, Z,















