



Where can studying Religious Studies take you?

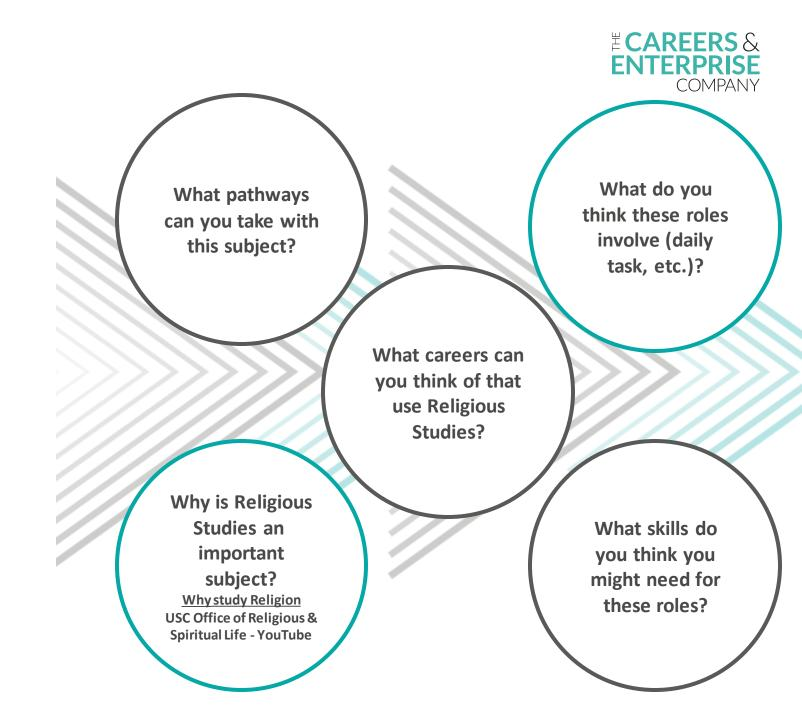
Highlighting the relevance of Religious Studies to future careers and opportunities



Why Religious Studies matters

Have you ever considered where studying Religious Studies can take you?

Today, we'll be exploring some of the career opportunities that are available to you, as well as the various pathways you can take to get there.





Explore a career as a...

Here are some example roles and careers linked to

Religious Studies





Charity Fundraiser

icould case study

Prospects case study

Religious Leader icould case study BBC Bitesize case study Prospects case study

Community Development Worker BBC Bitesize case study

icould case study

Prospects case study



Explore a career as a...

Here are some example roles and careers linked to

Religious Studies







Discover more about the role

Explore careers using <u>National Careers Service</u> and find out about what jobs involve and how they are right for you

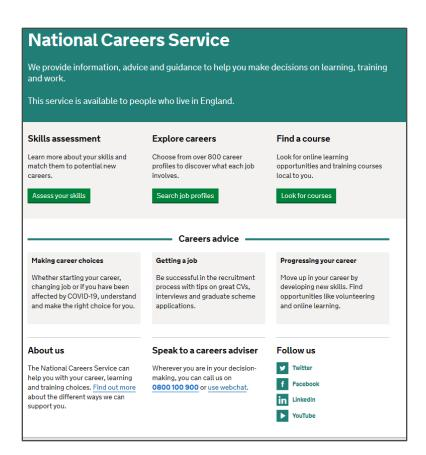
Includes:

- Average salary
- Typical hours
- Work patterns
- Pathways/How to become
- Essential Skills
- Daily tasks
- Career path and progression
- Current opportunities

Research Ideas:

Charity Fundraiser
Religious Leader
Community Development
Worker

Archivist
Civil Service Administrator
Solicitor









Why not teach Religious Studies?

Start in the classroom, where you go from there is up to you. Bring your passion for your subject, keep learning, and pass your knowledge onto others

- No two days are the same and neither are the pupils
- Once qualified you can teach throughout your life
- You could teach abroad

- Progress your career into leadership and management
- Bring your outside interests into the classroom and your subject

Explore teaching

Jem's Story

Shaniqua's Story

The right skills to teach?

Work well in a team?

Love to keep learning?

Love to nurture imagination?

What makes a great teacher?







GCSE

While there are different routes you can take to be a teacher there are a few essential things that you will need:
 A minimum GCSE Grade 4 or above in English and maths (plus science if you want to teach primary)
 A degree or equivalent qualification

A level

A levels are 2 years of study

Degree

Complete a degree course

It is possible to get QTS as part of an undergraduate degree, for example:

- Bachelor of Arts (BA) with QTS
- Bachelor of Education (BEd) with QTS
- Bachelor of Science (BSc) with QTS

T Level

T Levels are nationally recognised, technical qualifications for 16–19-yearolds. Designed by leading employers, one T Level is equivalent in size to 3 A levels

Vocational/Technical Qualification

These include BTEC, Applied General Qualifications (AGQ) and Vocational Technical Qualifications (VTQ) – all at Level 3

Level 4/5 qualifications

Complete a L4/5 course and top up to a degree – L4/5 includes Certificate of HE, Diploma of HE, Higher Technical Qualification (HTQ), HNC, HND and Foundation degrees

Top up to a degree (Level 6) in a year of full-time study

Apprenticeship

Apprenticeships are jobs which combine practical work and study. Intermediate is Level 2, Advanced is Level 3

Higher apprenticeships

Higher level apprenticeship (foundation degree / Level 5)

Degree apprenticeships

Degree apprenticeship (Level 6-7). There is a Level 6 Teaching apprenticeship programme

Initial Teacher Training (ITT) with qualified teacher status (QTS)

Teacher



Why not teach activity?





- Pick a topic in Religious Studies you think you would like to try and teach
- Agree your choice of topic with your teacher and the length of session (and with which group) (It may be the perfect opportunity to try this with a younger class lower down the school, or as a transition activity for Y6)
- Plan a short activity to cover the topic in a way you feel will be engaging and memorable for your peers as part of a lesson starter, main activity or plenary

Consider:

- What are you trying to achieve (teach)? Be clear what information you intend to impart
- How will you make it fun? How will you make it 'stick'? How long will this take?
- What type of activity will you plan for? (written/practical)
- How will you know others have learned it?
- How will you make sure everyone is stretched and challenged?
- What will the end-product be?

Once you have checked it with your teacher, try the lesson with a small group (as agreed by your teacher)
Try and get feedback during and after the session from those in the lessons and from the teacher

After, consider:

- What you enjoyed about the experience
- Whether this is something, with training, you would enjoy
- How you felt when others learned from you







Non-obvious jobs using Religious Studies:

Careers ideas and

Studies

information - Religious

Ever thought about..?

- How to become a Coroner's Officer:

 Bryony's story
- How to become an Outreach
 Pastor: Jacob's story
- How to become a Digital Marketing
 Entrepreneur: Melissa's story
 - BBC https://www.bbc.co.uk/bit esize/articles/zhst2sg





- Montessori Teacher | Explore careers | National Careers Service
- Prosion Instructor | Explore careers | National Careers Service
- Immigration Officer | Explore careers | National Careers Service



https://nationalcareers.ser vice.gov.uk/explore-careers





MYPATH Job of the week (Religious Studies)

Employment Advisor

Disaster Manager

Youth Worker







Religious Studies careers in a changing world: How can I future-proof my career pathway?

The world will be changing drastically in the next few years to cope with the impacts of climate change and nature loss, and the need to lower greenhouse gas emissions and unsustainable practices. How might this steer your choice of career path using your Religious Studies skills?

Sustainability

means meeting our own needs without compromising the ability of future generations to meet their own needs.

(UN definition)













Religious Studies careers in a changing world



Community Enabler



Human Rights Lawyer











Every career can be sustainable

- 1. Use your skills and passion for sustainability to help businesses adapt
- 2. Work for a company with sustainable values
 - 3. Innovate for a sustainable future





A spotlight on Technicians using Religious Studies



6



Discover here how the technical jobs related to Religious Studies keep industries moving and the real difference technicians make in our lives.








Technicians
We make the
difference







7 | Religious Studies Pathways









7 Combine Study and Work

Apprenticeships

- Teaching Assistant
- Youth Worker
- Nursery Nurse
- Childcare Assistant
- Early years Assistant

- Adult Care Worker
- Quality Administrator
- Clerical Administrator
- Legal Office Administrator
- Community Care Assistant

T Levels

T Levels | National Careers

ServiceEducation and Childcare

T Levels | Management and

Administration

T Levels | Legal Services

VTQs

Vocational Technical Qualifications (VTQs) | National Careers Service

- Learning Support
- Education and Training

- Learning and Development
- Supporting Adults and Young People in Essential Skills













Study Pathways

HTQs (Higher Technical Qualifications)

<u>Higher technical qualifications (HTQs) | National Careers Service</u>

You might find courses in:

- Theology
- Theology (Youth and Community)
- Mission and Ministry
- Theology and Ministry
- Biblical Studies and Theology



A levels

A levels | National Careers Service

You might find courses in:

- Religious Studies
- Philosophy
- Politics

Higher education

<u>Higher education | National Careers Service</u> You can explore undergraduate courses in Religious Studies

You might find courses in:

- Mission and Ministry
- Theology and Ministry
- Theology
- Religious Education
- History and Theology
- Religious, Moral and Philosophical Studies

- Religions and Theology
- Religion, Culture and Society
- Classical Studies and Theology
- Religions, Philosophies and Ethics









Work Pathways

Supported internships with an education, health and care plan

<u>Supported internships | National Careers Service</u>

Watch Saul's story

You might read about:

- Access to Work Funding (if you have a disability or health condition)
- Preparing for Adulthood
- Talking Futures (A parents' toolkit for career conversations)

School leaver schemes

School leaver schemes | National Careers Service

You might read about:

- How to fill in an application form
- How to write a CV
- Interview help
- <u>Progressing your career</u> (Careers Advice from NCS)







7 University League Tables

See at a glance the university ranking for Theology and Religious Studies

Theology and Religious Studies Rankings (thecompleteuniversityguide.co.uk)

Filter by:

- Overall score
- Entry standards
- Student satisfaction
- Research quality
- Research intensity
- Graduate prospects











Discover Uni

Have you ever considered if higher education is right for you?

1.Go to https://discoveruni.gov.uk/

2. Search for a course or subject

(You should get a page of search results, you can filter these by university or college, whether you want to study full or part time or perhaps you want to see that courses are near you)

Once you have had a look at a few different courses and subjects now it is time to compare some side by side

- **3.** Check out this video which shows you how to use our comparison tool https://youtu.be/dBFzCQgTp81 Pick 5 courses and add these as a saved course and then you can compare
- 4. Once you have your chosen five side by side, try to answer the following questions:
- a. What kinds of qualifications do students on the course have when they start the course?
- b. How many have a placement year?
- c. How many courses let you study abroad?
- d. Which has the highest student satisfaction rating? How do you know this?
- e. What kinds of job do graduates from this course go on to?
- f. Which course has the highest salary after three years? (higher/lower than national average)
- g. Choose your favourite course and explain why you chose this course over the others?







Discover Uni

Have you ever considered if higher education is right for you?

1.Go to https://discoveruni.gov.uk/

2. Search for a course or subject

(You should get a page of search results, you can filter these by university or college, whether you want to study full or part time or perhaps you want to see that courses are near you)

Once you have had a look at a few different courses and subjects now it is time to compare some side by side

- **3. Check out this video which shows you how to use our comparison tool** https://youtu.be/dBFzCQgTp81 Pick 5 courses and add these as a saved course and then you can compare
- 4. Once you have your chosen five side by side, try to answer the following questions:

Is the data I am looking at for a course or a subject?

- a. What year, or years, does the data relate to?
- b. How many students or graduates is this data based on?
- c. Does the data represent all the students on the course or subject area?
- d. Does the data include people like me?
- e. What factors might impact the data?







In 10 years time...

Job in 10 years time (related to Religious Studies):

What GCSEs helped you get this job:

What KS5 Pathways choice did you make and what did you study:

Apprenticeship

T level

A Level

other L3 equivalent

Post 18 pathways choices did you make: explain:

Study & Work

Study

Work

Essential skills used in the job:

Progression route:



Subject chosen (related to Religious Studies):



7	(0)

My local options...

Local college options:	Local apprenticeships options:	Other options:

The pros and cons of these options for	r me:
Pros:	Cons:

7	Consider how these will apply and explain:
	Cost
	Travel
	Convenience
	Aspirations
	Personal circumstances
	Other

Final choice – justify:

Next steps:







Prepare a 3 - 5 minute talk to share with a small group on any role that interests you related to Religious Studies





What do you need to do to become one

Where can you go to study and what level of study



Where do you need to go to carry out the role



What's the chances of getting this role



Who do you look up to in this role



What might a typical day look like



My career path....



















Skills Builder







Essential Skills

Here are three key skills needed for a career that uses

Religious Studies







	The use and the new ide
NG	The abil solution or challe
6	Support g and de

shared goal



	Video	Skills Builder Resource KS3	Skills Builder Resource KS4	Skills Builder Resource Post 16
The use of imagination and the generation of new ideas	<u>Watch</u> <u>here</u>	Short Lesson Creativity Step 6-8	Short Lesson Creativity Step 8- 10	Short Lesson Creativity Step 10-12
The ability to find a solution to a situation or challenge	<u>Watch</u> <u>here</u>	Short Lesson Problem Solving Step 6-8	Short Lesson Problem Solving Step 8-10	Short Lesson Problem Solving Step 10-12
Supporting, encouraging and developing others to achieve a	Watch here	Short Lesson Leadership Step 6- 8	Short Lesson Leadership Step 8- 10	Short Lesson Leadership Step 10-12









	Creativity	Tick which apply
Step 6	I use creativity in the context of work	
Step 7	I use creativity in the context of my wider life	
Step 8	I develop ideas by using mind mapping	
Step 9	I develop ideas by asking myself questions	
Step 10	I develop ideas by considering different perspectives	
Step 11	I innovate effectively when working in a group	
Step 12	I innovate effectively by seeking out varied experiences and stimuli	

My Strength (s)

My area (s) of Development			







8|



	Problem Solving	Tick which apply
Step 6	I explore complex problems by identifying when there are no simple technical solutions	
Step 7	I explore complex problems by building my understanding through research	
Step 8	I explore complex problems by analysing the causes and effects	
Step 9	I create solutions for complex problems by generating a range of options	
Step 10	I create solutions for complex problems by evaluating the positive and negative effects of a range of options	
Step 11	I analyse complex problems by logical reasoning	
Step 12	I analyse complex problems by creating and testing hypotheses	

My Strength (s)	My area (s) of Development











	Leadership	Tick which apply	
Step 6	I manage disagreements to reach shared solutions		
Step 7	I recognise my own strengths and weaknesses as a leader		
Step 8	I recognise the strengths and weaknesses of others in my team		
Step 9	I recognise the strengths and weaknesses of others in my team, and use this to allocate roles accordingly		
Step 10	I support others through mentorship		
Step 11	I support others through coaching		
Step 12	I support others through motivating them		

My Strength (s)	My area (s) of Development



