## Creating Positive Learning Environments

The early bird gets the grades!

## Procrastination - the thief of time

## "I'll start tomorrow"

"It's fine, I have plenty of time"

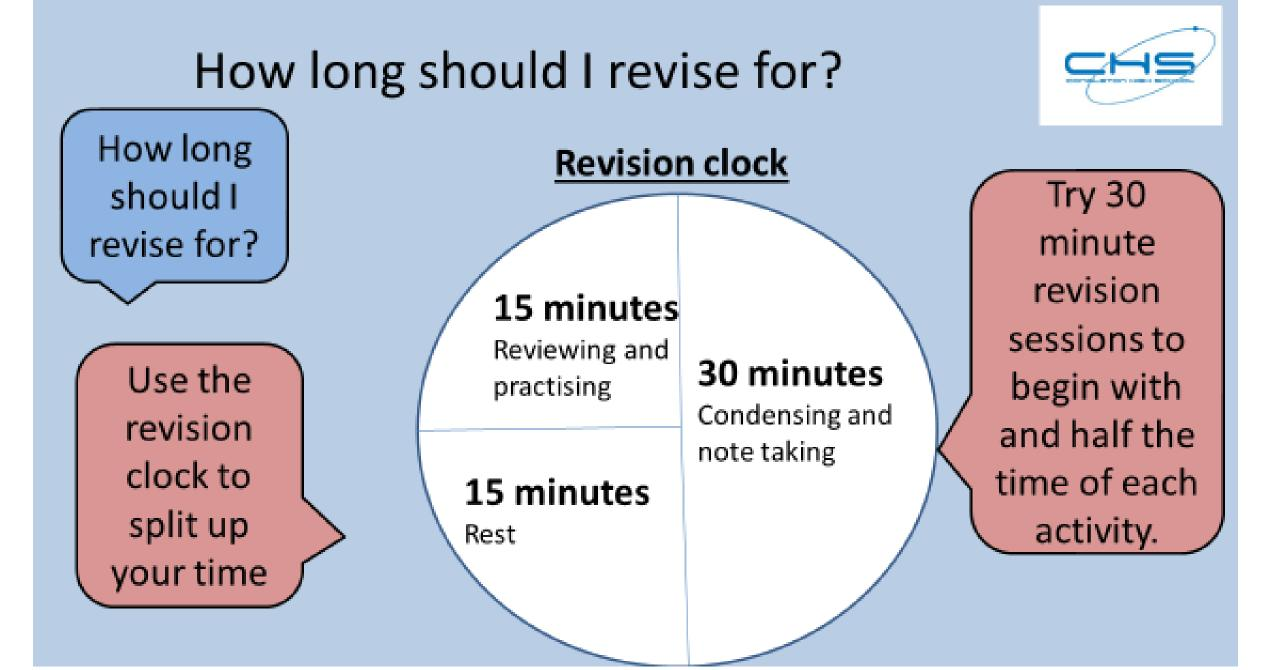
"I just need to get organised, then I will start studying"

## When I should start?





Sunday	Manday	Tunsday	Wednesday	Thursday	Priday	Seturday
15	26. work 1	17 X	18	19	50	21
22	Z3(-st/ sev)	24(real/see)	25(Half tave)	Zó(Half tarm)	27(nil two)	28
29	30 mask 2	81	1 Nevember	z	3	4
5	<u>Ó much</u> 1	7	8	9	10	11
12	13 week 2	34	15	18	17	38
19	20 mode 1	21	22	23	24	25
26	27(Some stort) Y	28	29	30	1 December	2
		•Add and d	livide	by th	ne	
-	$\overline{}$	numł • Star		_		
		diffic				



## What should my learning environment look like?



- A calm ordered space with no distractions.
- A space where they can lay out what they are working on.
- A space without their phone.
- If they find the quiet distracting classical music or a fan can help.

# Online resources

#### Parent Resources - GCSEPod

- 3-5 minute video pods
- Check and challenge activities
- Proven to help your child learn, retain and recall all the information they need

How to find a Pod

Your child's school has set their exam boards so when you select a subject the content is filtered to what they need to know for their exam.

To get started your child selects the subject they want to study from the 'Browse Pods' section:



They can add or remove any subjects by clicking 'Manage Subjects' on the top right of the screen.

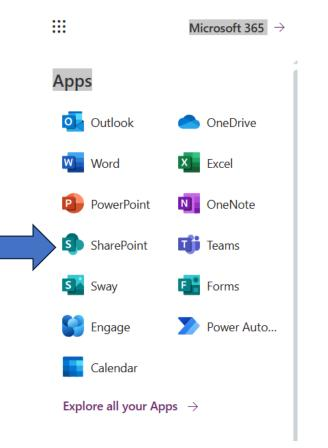
Manage My Subjects

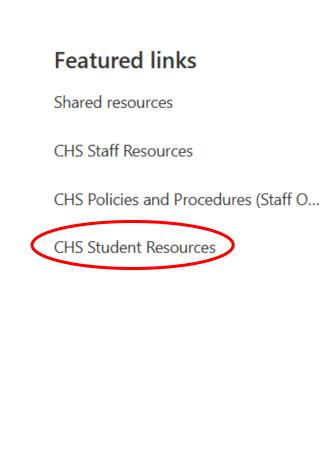
Within each subject is a topic list with key topics from that subject. Each subject has a topic and these are filtered down into titles, within each title is a pre-made playlist of Pods.



## Online resources

SharePoint







#### Select your subject

History @ Congleton High Student Resources Main Screen Year 7 Year 8 Year 9 GCSE A Level Knowledge Booster

### cs History @ Congleton High

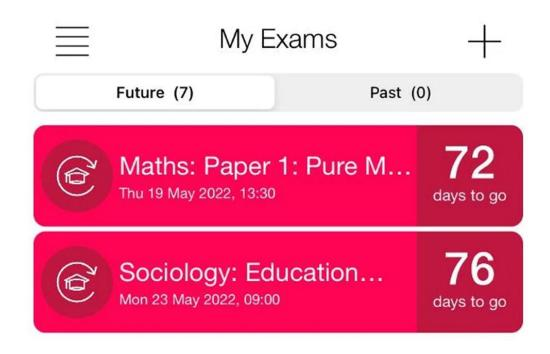
Year 7	
Year 8	
Year 9	
GCSE	
A Level	
Knowledge Booster	
Recycle Bin	



Welcome to the History department. Follow the links on the left to find resources to help with your studies...

## Revision Apps – Exam countdown





- Shows you how long you have left crucial for getting the balance of your revision across subjects right.
- You can set countdowns for all your exams down to the last minute and see it all in one place, so you know exactly how much time you have left.