Preparing for the **REAL** GCSES

 The first GCSE written exam is in 21 days. You need to start your revision for these exams ASAP!







If you fail to prepare......

then prepare to fail.



So, what do the next couple of months of your life look like??

REVISION TIMETABLE



| MONDAY | TUESDAY | WEDNESDAY | THURSDAY | FRIDAY | SATURDAY | SUNDAY |
|---|-----------------------------------|--|---|---|----------|---------|
| 7.4.25 | 8.4.25 | 9.4.25 | 10.4.25 | 11.4.25 | 12.4.25 | 13.4.25 |
| 14.4.25 | 15.4.25 | 16.4.25 | 16.4.25 | 17.4.25 | 18.4.25 | 19.4.25 |
| 21.4.25 | 22.4.25 | 23.4.25 | 24.4.25 | 25.4.25 Polish paper 2(am) | 26.4.25 | 27.4.25 |
| 28.4.25 Photography exam | 29.4.25 Photography exam | 30.4.25 | 1.5.25 | 2.5.25 | 3.5.25 | 4.4.25 |
| 5.5.25 | 6.5.25 Art exam | 7.5.25 Art exam | 8.5.25 | 9.5.25 English lit revision P1 and P2 | 10.5.25 | 11.5.25 |
| 12.5.25 English lit P1 (am) Biology revision P3 and P4 | 13.5.25 Biology P1 (pm) | 14.5.25 Maths revision P3 and P4 | 15.5.25 Maths P1(F) (am) Maths P4 (H) (am) | 16.5.25 Chemistry revision P1 and P2 IT revision P3 and P4 | 17.5.25 | 18.5.25 |
| 19.5.25 Chemistry P1 (am) IT exam (pm) English Lit revision P3 and P4 | 20.5.25 English Lit P2 (am) | 21.5.25 Physics revision p3 and p4 | 22.5.25 Physics P1 (am) English lang revision p3 and p4 | 23.5.25 English lang P1(am) Statistics revision P3 and P4 | 24.5.25 | 25.5.25 |



| MONDAY | TUESDAY | WEDNESDAY | THURSDAY | FRIDAY | SATURDAY | SUNDAY |
|--|--|--|---|---|----------|---------|
| 26.5.25 | 27.5.25 | 28.5.25 | 29.5.25 | 30.5.25 | 31.5.25 | 1.6.26 |
| 2.6.25 Statistics P1(am) Maths revision p3 and P4 | 3.6.25 EM revision p3 and P4 Engineering Manufacture exam (pm) Polish P1 (pm) Polish P3 (pm) | 4.6.25 Maths P2 (F) (am) Maths P5 (H) (am) English lang revision P3 and P4 | 5.6.25 | 6.6.25 English Lang P2 (am) Biology revision P3 and P4 | 7.6.25 | 8.6.25 |
| 9.6.25 Biology P2 (am) Maths revision P3 and P4 | 10.6.25 | 11.6.25 Maths P3 (F) (am) Maths P6 (H) (am) Systems revisionP3 and P4 | 12.6.25 Chemistry revision P1 and P2 Systems exam (pm) | 13.6.25 Chemistry P2 (am) Physics revision P3 and P4 Statistics P2 (pm) Polish P4 (pm) | 14.6.25 | 15.6.25 |
| 16.6.25 Physics P2 (am) DT revision P3 and P4 | 17.6.25 | 18.6.25 DT exam (am) | 19.6.25 | 20.6.25 | 21.6.25 | 22.6.26 |



Over the Easter break



Have the weekend off

Start your revision on **Monday**

4 hours per day every week-day in the hols = 40 hours of revision



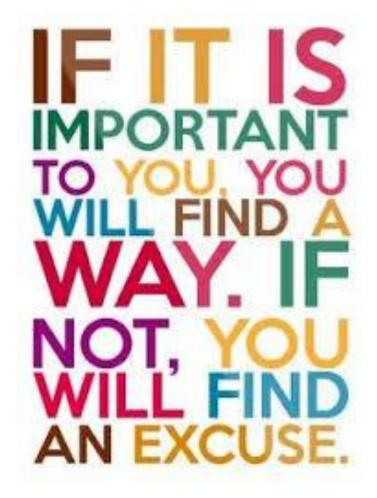
How much time a day do you spend on your phone?

Average = 6.2 hours



| Student | Screen time (hrs) |
|---------|-------------------|
| LD | 3 |
| DH | 5 |
| LM | 9 |
| AK | 10 |
| WC | 8 |
| ME | 10 |
| MS | 6 |
| AW | 4 |
| EV | 7 |
| АН | 11 |
| DH | 3 |
| NH | 3 |
| DT | 7 |
| ВТ | 4 |
| NH | 3 |









So, what might a day look like?

| Time | |
|-------|--|
| 9:00 | GET UP! |
| 10:00 | First half hour revision session |
| 10:30 | Have a break -10 minutes |
| 10:40 | Second half hour revision session |
| 11:10 | Have a break – 10 minutes |
| 11:20 | Third half hour session |
| 11:50 | Have a break – 10 minutes |
| 12:20 | Fourth half hour session |
| 12:50 | Lunch break – take an hour off |
| 1:50 | Fifth half hour session |
| 2:20 | Have a break – 10 minutes |
| 2:30 | Sixth half hour session |
| 3:00 | Have a break – 10 minutes |
| 3:10 | Seventh half hour session |
| 3:20 | Have a break – 10 minutes |
| 3:30 | Eight half hour session |
| 4:00 | You are done – YAY!!! – well done – take the rest of the day off |

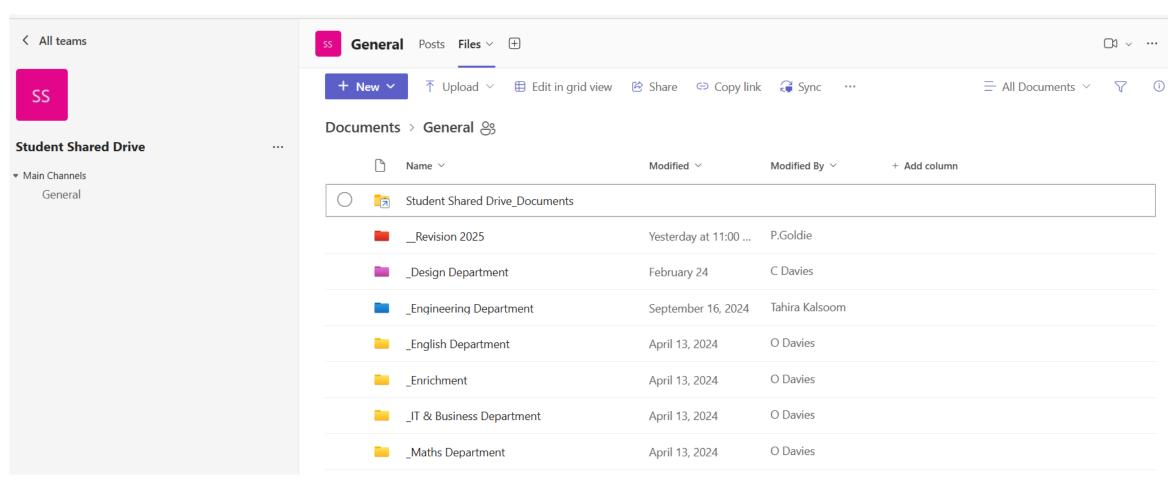


What should you revise?

 Look in the file on teams – your teachers have filled it with information you can use

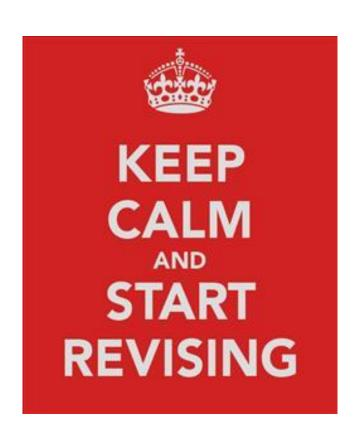
Where can I find my revision documents?





How to revise











PREPARATION



PROPER
PREPARATION
PREVENTS
POOR
PERFORMANCE

REMOVE ALL DISTRACTIONS





- As difficult as you might find it you must turn off all electronics (tablets, phones, TVs, music players) and focus on your revision.
- Having a phone near you that is on, even if you are not using it, will be a distraction. Every time you receive a text you will look at your phone and therefore break your concentration.
- Studies show that having any background noise can stop information going into your long term memory.




MAKE YOUR REVISION ENGAGING



There are many different ways to revise, work out which one is best for you and apply it to different subjects:

- Flash Cards (edit, don't copy)
- Make use of websites bbc bitesize, Seneca, freesciencelessons videos
- Make flash cards/mind maps/notes and then ask someone to test you
- Working with a revision buddy to test each other (effortful retrieval)
- Mnemonics
- **Representation** Post it notes on display
- Mind Maps (2 colours to make it diagnostic)
- **Report Exam Questions**





LOOK AFTER YOURSELF WELL



STRESS

What are the 3 most common mental health issues in young people?







ANXIET



STESS WILL BE AN ISSUE FOR YOU ALL AT THIS TIME

We need to look after our minds in the same way that we look after our bodies.



Most of us already know how to look after our physical health:













STAY CALM



If you are sticking to your revision timetable then there is no need to worry. You are preparing yourself the best you can.

Stay relaxed.

Spend time doing something relaxing each day, such as listening to your favourite music, going for a walk or swim, spending time with your pets or talking with a good friend.



REVISION TIMETABLE

- Set your revision timetable and stick to it!
- Make sure you are spending the appropriate amount of time on your subjects

REVISION TIMETABLE

MONDAY TUESDAY WEDNESDAY THURSDAY FRIDAY SATURDAY SUNDAY



| WONDAT | TUESDAT | WEDINESDAT | INUKSDAT | FRIDAT | SATURDAT | SUNDAT |
|---|-----------------------------------|--|---|---|----------|---------|
| 7.4.25 | 8.4.25 | 9.4.25 | 10.4.25 | 11.4.25 | 12.4.25 | 13.4.25 |
| 14.4.25 | 15.4.25 | 16.4.25 | 16.4.25 | 17.4.25 | 18.4.25 | 19.4.25 |
| 21.4.25 | 22.4.25 | 23.4.25 | 24.4.25 | 25.4.25 Polish paper 2(am) | 26.4.25 | 27.4.25 |
| 28.4.25 Photography exam | 29.4.25 Photography exam | 30.4.25 | 1.5.25 | 2.5.25 | 3.5.25 | 4.4.25 |
| 5.5.25 | 6.5.25 Art exam | 7.5.25 Art exam | 8.5.25 | 9.5.25 English lit revision P1 and P2 | 10.5.25 | 11.5.25 |
| 12.5.25 English lit P1 (am) Biology revision P3 and P4 | 13.5.25 Biology P1 (pm) | 14.5.25 Maths revision P3 and P4 | 15.5.25 Maths P1(F) (am) Maths P4 (H) (am) | 16.5.25 Chemistry revision P1 and P2 If revision P3 and P4 | 17.5.25 | 18.5.25 |
| 19.5.25 Chemistry P1 (am) IT exam (pm) English Lit revision P3 and P4 | 20.5.25 English Lit P2 (am) | 21.5.25 Physics revision p3 and p4 | 22.5.25 Physics P1 (am) English lang revision p3 and p4 | 23.5.25 English lang P1(am) Statistics revision P3 and P4 | 24.5.25 | 25.5.25 |



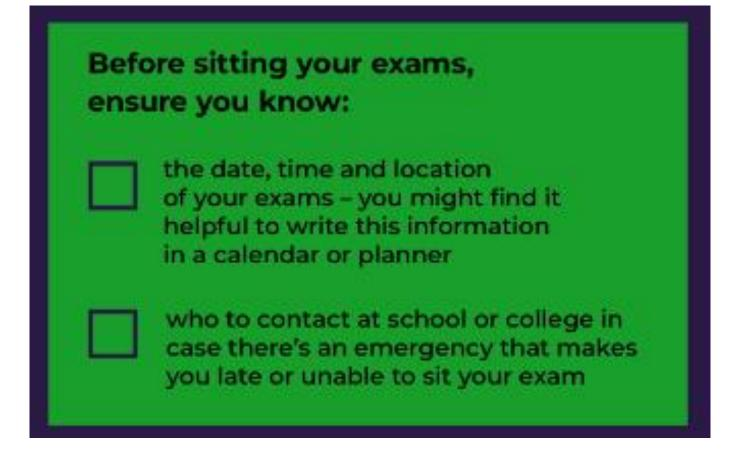
| MONDAY | TUESDAY | WEDNESDAY | THURSDAY | FRIDAY | SATURDAY | SUNDAY |
|--|--|--|---|---|----------|---------|
| 26.5.25 | 27.5.25 | 28.5.25 | 29.5.25 | 30.5.25 | 31.5.25 | 1.6.26 |
| 2.6.25 Statistics P1(am) Maths revision p3 and P4 | 3.6.25 EM revision p3 and P4 Engineering Manufacture exam (pm) Polish P1 (pm) Polish P3 (pm) | 4.6.25 Maths P2 (F) (am) Maths P5 (H) (am) English lang revision P3 and P4 | 5.6.25 | 6.6.25 English Lang P2 (am) Biology revision P3 and P4 | 7.6.25 | 8.6.25 |
| 9.6.25 Biology P2 (am) Maths revision P3 and P4 | 10.6.25 | 11.6.25 Maths P3 (F) (am) Maths P6 (H) (am) Systems revisionP3 and P4 | 12.6.25 Chemistry revision P1 and P2 Systems exam (pm) | 13.6.25 Chemistry P2 (am) Physics revision P3 and P4 Statistics P2 (pm) Polish P4 (pm) | 14.6.25 | 15.6.25 |
| 16.6.25 Physics P2 (am) DT revision P3 and P4 | 17.6.25 | 18.6.25 от ехам (ап) | 19.6.25 | 20.6.25 | 21.6.25 | 22.6.26 |





On your **exam day**

This checklist will help you to be as prepared as possible for your exams, so that on the day itself you can focus on doing your best.





01270 218150





On your **exam day**

This checklist will help you to be as prepared as possible for your exams, so that on the day itself you can focus on doing your best.

| Wha | at you will need: |
|-----|--|
| | a clear pencil case |
| | at least two black ink pens – blue pens are not acceptable |
| | an approved calculator for relevant exams |
| | appropriate apparatus such as a ruler or protractor for relevant exams |
| | a clear water bottle if you wish to take one in – it must not have a label |





QA City & Guilds

CCEA

OCR

Pearson

WJEC

NO MOBILE PHONES NO WATCHES


NO POTENTIAL TECHNOLOGICAL/WEB ENABLED SOURCES OF INFORMATION



Possession of unauthorised items, such as a mobile phone or any watch, is a serious offence and could result in

DISQUALIFICATION

from your examination and your overall qualification.





| | | | E | | | _ |
|-----|---------------|------|-----|---------|------|---|
| AQA | City & Guilds | CCEA | OCR | Pearson | WJEC | |

Warning to Candidates

- You must be on time for all your examinations.
- Possession of a mobile phone or other unauthorised material is not allowed even if you do not intend to use it. You will be subject to penalty and possible disqualification from the exam/qualification.
- You must not talk to, attempt to communicate with or disturb other candidates once you have entered the examination room.
- 4. You must follow the instructions of the invigilator.
- You must not sit an examination in the name of another candidate.
- You must not become involved in any unfair or dishonest practice in any part of the examination.
- If you are confused about anything, only speak to an invigilator.

The Warning to Candidates must be displayed in a prominent place outside each examination room. This may be a hard copy A3 paper version or an image of the poster projected onto a wall or screen for all candidates to see.

Get the basics right

- Go to bed at a reasonable time the night before
- Set an alarm
- Have a reasonable breakfast school will provide from 8am as usual
- Give yourself plenty of time to get to school, so you're not flustered

