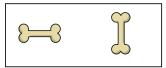
Describing turns



Match the picture to the turn.











full turn

half turn

quarter turn

2 First, the arrow is pointing up. Then, it turns half a turn.



a) Draw to show what the arrow looks like now.



b) Complete the sentence.

Now, the arrow is pointing _____.

3 Match the picture to the turn.









quarter turn clockwise

quarter turn anticlockwise

three-quarter turn clockwise

three-quarter turn anticlockwise

4 Draw to show what the triangle will look like after each turn.



- a) A quarter turn clockwise.
- **b)** A three-quarter turn anticlockwise.

What do you notice?



5 Choose words from the word bank to complete the sentence for each picture.

quarter

half

three-quarter

clockwise

anticlockwise

The _____ has turned a

_____ turn _____.

before

a)



after



Describing turns



4 Draw to show what the triangle will look like after each turn.



- a) A quarter turn clockwise.
- **b)** A three-quarter turn anticlockwise.

What do you notice?



5 Choose words from the word bank to complete the sentence for each picture.

quarter

half

three-quarter

clockwise

anticlockwise

The _____ has turned a

_____ turn _____.

a)

before





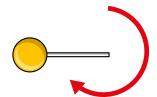


b)

before





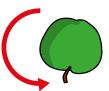


c)



after





6 A square has been turned.





Complete the sentence.

The square has turned a _____

turn _____

Is there more than one answer?

