## Year 1 English Home Learning

#### week beginning 18.5.2020

#### Introduction.

Each week you will receive a set of English tasks. You should aim to complete one each day. Spending about 30 minutes on reading, 45 minutes on writing and at least 20 minutes on grammar and spelling.

It is fine for you to ask for help from parents, siblings or your teacher through teams.

I have carefully read the story and practised the new words.

I have written sentences about Tom's adventure.

I have used capital letters and full stops correctly in my sentences.

I have practised the spellings and handwriting activities.

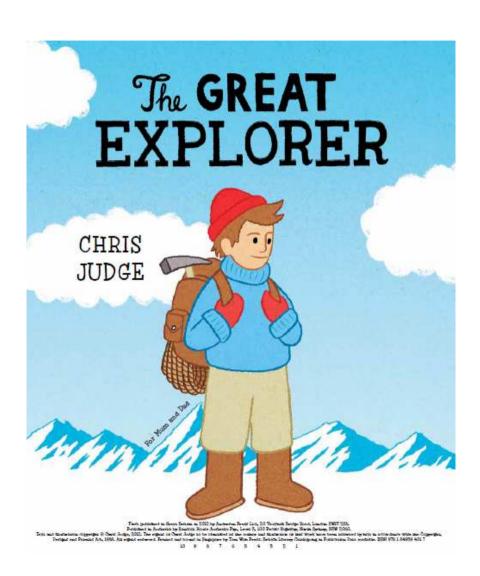



Colour the stars when you think you have achieved this.

If you love reading and writing and want more of a challenge you can keep writing stories based on your own ideas or other books you have read.

#### Or explore

www.lovereading4kids.co.uk or www.newsela.com to find more extracts to read and write about.








he was shocked to see a picture of his dad on the front of the morning paper.




His dad had got lost while exploring the North Pole.



Tom regolved there and then to go and regoue him.





## Monday 8th June 2020

## Year 1 - Day 1- Reading

## Reading

### Before reading:

Share these words with an adult and talk about their meaning. Practise saying them aloud in different voices.

explorer - a person who finds new places.

<u>resolved</u> – to make a choice.

<u>rescue</u> – to save someone or something from danger.

<u>binoculars</u> – something used to see things far away.

## After reading:

What might happen next?
Where is Tom going to go first?

**Extension**: Find out more about the North Pole. What would you like and dislike about exploring that part of the world?

# Tuesday 9<sup>th</sup> June 2020

Year 1- Day 2- Writing

#### Writing

Write 3 or 4 sentences about Tom's adventure to the North Pole. Draw a picture for each sentence.

- What did he see?
- □ How did he feel?
- What did he hear?

Wednesday 10<sup>th</sup> June 2020

Year 1- Day 3- Grammar

#### Grammar

Put the capital letter and full stop into these sentences. Use the start of the book to help you.

his dad had got lost whilst exploring the north pole

casting off, he set sail onto the big, blue ocean

Can you write a sentence of your own using a capital letter and full stop?

# Thursday 11<sup>th</sup> June 2020

Year 1 -- Day 4- Spelling

### Spelling

Practise each word by rewriting it 3 times. Say it aloud as you write it.

find hunt hunting sail finding search searching sailing

Can you make the words using something different? Try using paint, play-doh or leaves.

Friday 12th June 2020

Year 1 - Day 5- Handwriting

## Handwriting

Practise writing the spelling words in your neatest handwriting.

# hunt

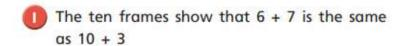
# Year 1 Maths Home learning - Week beginning 8th June 2020

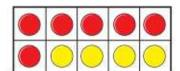
This week's lessons and activities can be found in the folder 'Summer term- Week 4' we are aware these are different dates but this is the folder we are working on this week

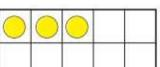
Monday 8<sup>th</sup> June 2020 Lesson 1 - Add by making 10

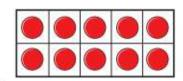
Please watch the video first <a href="https://vimeo.com/415618052">https://vimeo.com/415618052</a> Summer term- Week 4 Lesson 1

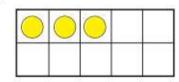
# Add by making 10



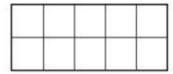




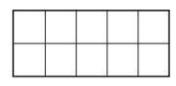


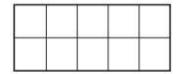


Draw counters to show that 5 + 6 is the same as 10 + 1



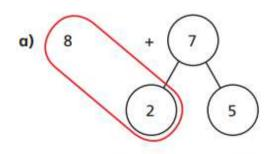






Complete the additions.
 Use ten frames to help you.

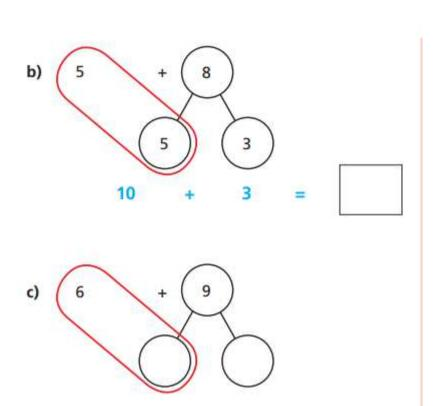
Use number bonds to complete the additions.
The first one has been done for you.



10

5

15



#### Please watch the video first https://vimeo.com/415826239 Summer term- Week 4 Lesson 2

#### Subtraction - crossing 10 (1)







Her friends eat 6 cakes.

How many cakes does Rosie have left?



Rosie has cakes left.

2 Jack has 13 stickers.

He gives 7 stickers to Dora.

How many stickers does Jack have left?





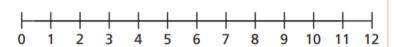
Jack has stickers left.

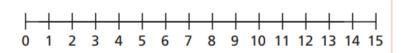
Ron and Eva have worked out 12 – 5 on a number line.

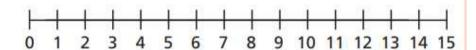




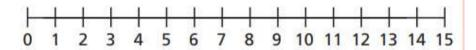
- a) What is the same and what is different?
- **b)** Use Eva's method to complete the subtractions.

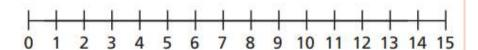






Fill in the missing numbers.





#### Please watch the video first <a href="https://vimeo.com/415826496">https://vimeo.com/415826496</a> Summer term- Week 4 Lesson 3



Jack has 11 apples.

Mo has 5 apples.

Jack	11	
Мо	5	

How many more apples does Jack have than Mo?

Tick the number sentence that answers the question.

Eva has 13 sweets.

Teddy has 6 sweets.

How many more sweets does Eva have than Teddy?



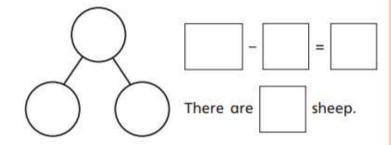
Eva has more sweets than Teddy.

There are 17 animals on a farm.

There are 9 horses.

The rest of the animals are sheep.

a) How many sheep are there?



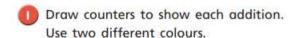
- 4 6 9
  - a) Choose two cards to complete the subtraction.

b) How many different subtractions can you make?

Work out the answer to each one.

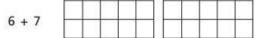
Please watch the video first https://vimeo.com/415827395 Summer term- Week 4 Lesson 4

#### Compare number sentences

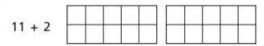




b)



c)



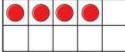
d) Write the missing phrase.

	200	
$\overline{}$		
( lass them	( +I	

( less than ) ( greater than ) ( equal to

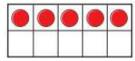
Cross out counters to show each subtraction.











Write the missing phrase.

greater than

equal to

Write <, > or = to compare the number sentences.

Did you have to work them all out?

Complete the number sentence.

How many ways can you complete the number sentence?

Watch the video at https://whiterosemaths.com/homelarning/year-1/

# Challenge 1

Eric bakes these two trays of muffins.





He eats 2 muffins.


His dad eats 3 muffins.

His sister eats 4 muffins.

How many muffins does he have left?

# Challenge 2

Lola buys this key ring.



Her mum givers a quarter of the money.

She pays for the rest herself.

How much does she pay herself?