

Zebra crossing


Name:	Date:

This sheet shows you how to cross the road safely.

Finish off the pictures by reading the words below.

1. First find the safest place to cross.

Colour the black road markings of the zebra crossing. Colour the Belisha beacons in orange.




_ _ _





2. Stop just before you get to the kerb.

Draw Az's shoes just behind the kerb



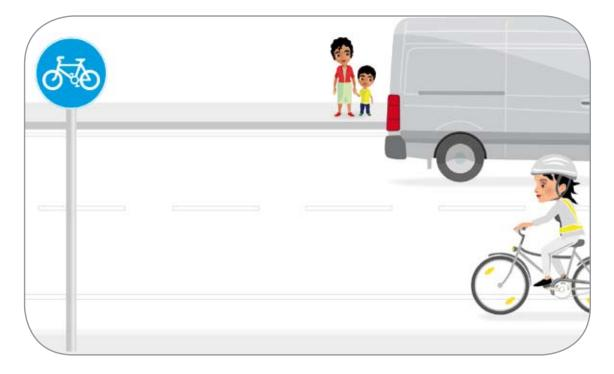
3. Look all around for traffic and listen. Draw Az's eyes looking to the left.





4. If traffic is coming, let it pass.

Draw a car on the road.



5. When it is safe, walk straight across the road.

Draw Az, walking across the road, looking and listening for traffic.

