

INSPIRE Academy



Settling in Survey 14/11/2018

Created on 14/11/2018 Printed by Agnes Dewar

Introduction

Perspective surveys are an opportunity to find out how a group of people perceive things that relate to your school or centre.

The following pages contain the results of your survey. Use this report to help you understand peoples perceptions and develop your school or centre to cater for or improve these perceptions.

The Survey

The survey was active between 14/11/2018 – 14/11/2018 and was answered anonymously.

The survey asks a series of questions which the person must rate. The ratings are as follows:

- 1. Strongly Agree
- 2. Agree
- 3. Disagree
- 4. Strongly Disagree
- 5. Don't know

The Report

This report is broken down into several sections:

- Survey Response

This is an overview of how people responded to your survey.

Feedback Summary

This section gives an overall look at the survey answers.

- Detailed Feedback

This section details answers given to each question.

Important note regarding this report:

Reports from surveys contain all the collated feedback from all respondents excepting the following:

Where a survey response contains offensive language, or information that breaches confidentiality/privacy, or information that endangers others, or information that might identify specific children, and where this is detected by automated processes in the software or by quality review, then these responses will be omitted from the survey report.

Survey Responses

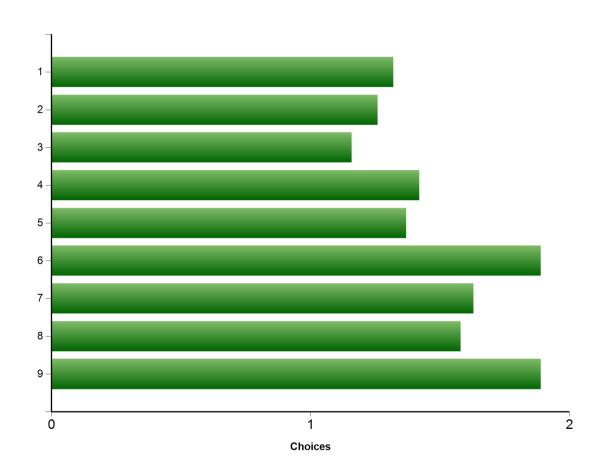
This table gives an overview of the amount of responses you have received.

Distributed To	Completed Questionnaire
19	19

Feedback Summary

Here is a graph representing the average user response for each question

Question		Average				
	1	2	3	4	5	
1	14	4	1	0	0	1.32
2	14	5	0	0	0	1.26
3	16	3	0	0	0	1.16
4	13	4	2	0	0	1.42
5	14	4	0	1	0	1.37
6	10	5	2	0	2	1.89
7	11	5	2	1	0	1.63
8	11	7	0	0	1	1.58
9	9	7	1	0	2	1.89

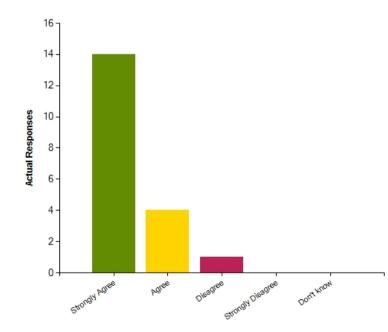


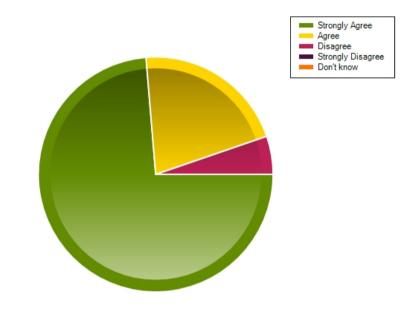
Questions

Question : My child has settled in well at school

	Strongly Agree	Agree	Disagree	Strongly Disagree	Don't know
No. Of Responses	14	4	1	0	0
Response Percentage	73.68	21.05	5.26	0	0

Average Response	1.32	
Most Popular Response	Strongly Agree	

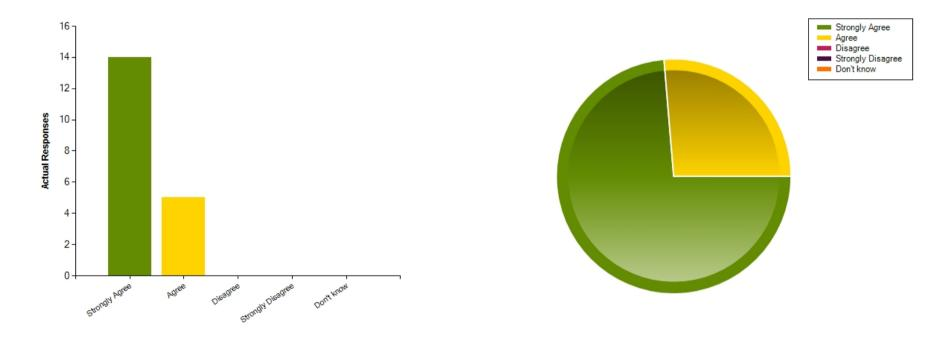




Question : I am pleased with the communication between school and home

	Strongly Agree	Agree	Disagree	Strongly Disagree	Don't know
No. Of Responses	14	5	0	0	0
Response Percentage	73.68	26.32	0	0	0

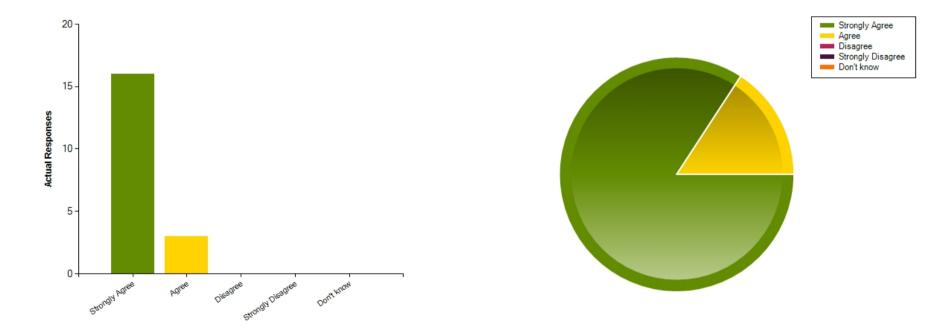
Average Response	1.26	
Most Popular Response	Strongly Agree	



Question : I know the relevant person to contact if I have concerns about my child's education or well-being

	Strongly Agree	Agree	Disagree	Strongly Disagree	Don't know
No. Of Responses	16	3	0	0	0
Response Percentage	84.21	15.79	0	0	0

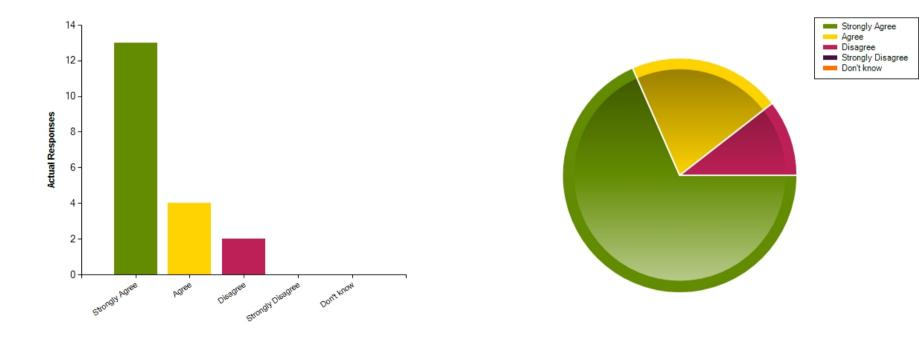
Average Response	1.16	
Most Popular Response	Strongly Agree	



Question : My child feels safe in school

	Strongly Agree	Agree	Disagree	Strongly Disagree	Don't know
No. Of Responses	13	4	2	0	0
Response Percentage	68.42	21.05	10.53	0	0

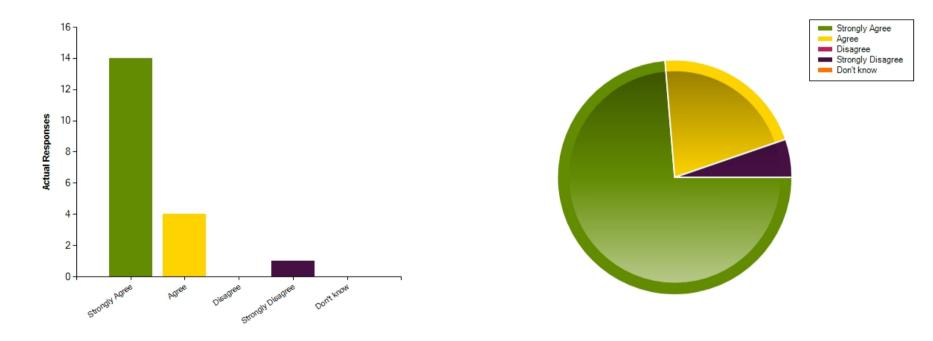
Average Response	1.42	
Most Popular Response	Strongly Agree	



Question : My child feels happy in school

	Strongly Agree	Agree	Disagree	Strongly Disagree	Don't know
No. Of Responses	14	4	0	1	0
Response Percentage	73.68	21.05	0	5.26	0

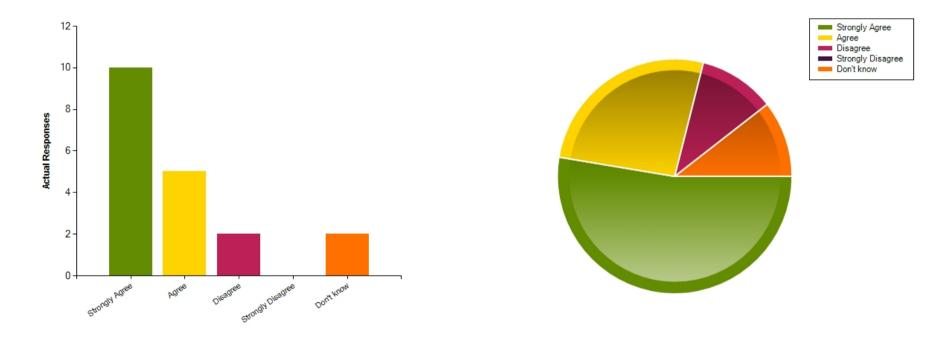
Average Response	1.37	
Most Popular Response	Strongly Agree	



Question : My child does not feel uncomfortable or worried about school

	Strongly Agree	Agree	Disagree	Strongly Disagree	Don't know
No. Of Responses	10	5	2	0	2
Response Percentage	52.63	26.32	10.53	0	10.53

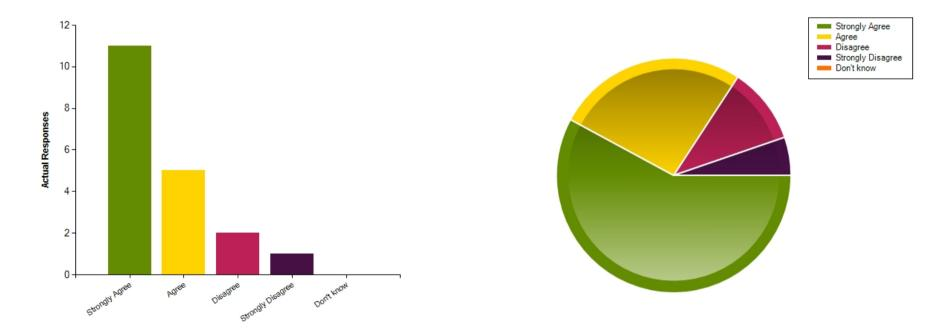
Average Response	1.89		
Most Popular Response	Strongly Agree		



Question : Since they joined, my child has never been reluctant to go to school

	Strongly Agree	Agree	Disagree	Strongly Disagree	Don't know
No. Of Responses	11	5	2	1	0
Response Percentage	57.89	26.32	10.53	5.26	0

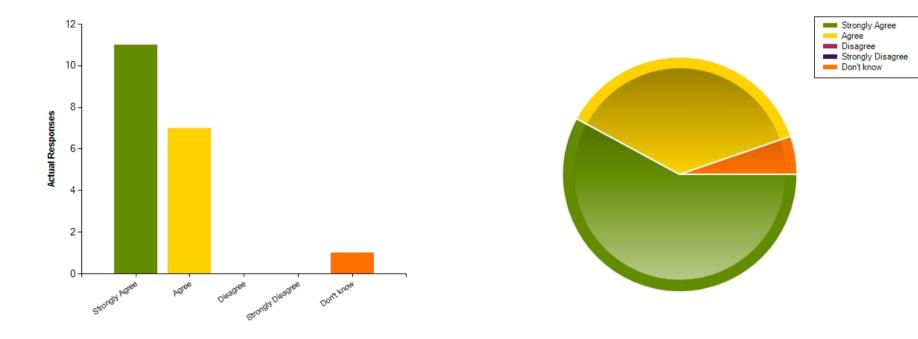
Average Response	1.63		
Most Popular Response	Strongly Agree		



Question : Since they joined, my child has made friends at school

	Strongly Agree	Agree	Disagree	Strongly Disagree	Don't know
No. Of Responses	11	7	0	0	1
Response Percentage	57.89	36.84	0	0	5.26

Average Response	1.58		
Most Popular Response	Strongly Agree		



Question : (If relevant) I am satisfied with the extra-curricular activities and clubs run during the school day

	Strongly Agree	Agree	Disagree	Strongly Disagree	Don't know
No. Of Responses	9	7	1	0	2
Response Percentage	47.37	36.84	5.26	0	10.53

Average Response	1.89		
Most Popular Response	Strongly Agree		

