## YEAR 7 Independent learning to be completed during school closure

## Music

During a two week period you would ordinarily have: 2 Music lessons

<u>Lesson 1:</u> Complete the listening comparison task <u>on page 2</u> which compares two arrangements of the same song.

<u>Lesson 2:</u> Complete the music theory recap questions <u>on page 3</u>.

There is no obligation to submit your completed work. However, if you are feeling proud of your work and would like to share it please email it (or a photograph of it) to me. Please send it to Miss Houlton even if you are in Mr Kean's class.

Miss Houlton - Curriculum Leader, Performing Arts

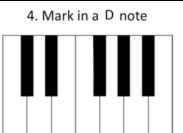
mh@longbenton.org.uk

If you've got a musical instrument at home and have been learning to play a different piece or have been singing during school closure please consider recording yourself performing & email it in!



## LO: To compare two versions of the song Here Comes the Sun


Version 1: The Beatles			Version 2: Jacob Collier			
https://www.youtube.com/watch?v=KQetemT1sWc			https://www.youtube.com/watch?v=dXf1nUVdVuM&feature=youtu.be			
How many musicians are there in the band?			Watch the video and listen to the music carefully. Can you name 8 instruments used			
How many musicians are there in the band:			in this track?			
What instruments are involved in this version?					in this track.	
•••	iat instruments are involved in this	version.				
What is the first instrument you can hear on this track?						
while is the mot motiument you can near on this track.						
Which of the following best describes the singing on this track?			Which of the following best describes the singing on this track?			
	S					
	Solo male voice throughout			Solo male vo	oice throughout	
	□ Solo female voice throughout			□ Solo female voice throughout		
	Lead male voice with male backing vocals			☐ Lead male voice with male backing vocals		
☐ Lead male voice with female backing vocals			☐ Lead male voice with female backing vocals			
☐ Lead male and female voices with male and female backing vocals			☐ Lead male and female voices with male and female backing vocals			
Which of the following best describes the tempo of this music?			Which of the following best describes the tempo of this music?			
	-	·			•	
☐ Slow, gradually getting quicker			☐ Slow, gradually getting quicker			
☐ Moderate, remains the same throughout			☐ Moderate, remains the same throughout			
☐ Slow, suddenly gets quicker at the end			☐ Slow, suddenly gets quicker at the end			
☐ Fast throughout			☐ Fast throughout			
Choose <b>three</b> of the following words that you think appropriately fit the mood of			Choose three of the following words that you think appropriately fit the mood of			
this music			th	is music		
	Cheery	Hypnotic		Cheery	Hypnotic	
	Sad	Innocent		Sad	Innocent	
	Uplifting	Distressed		Uplifting	Distressed	
	Joyful	Relaxing		Joyful	Relaxing	
Which version of the song do you prefer? Explain the reason for your of				eason for your choice		








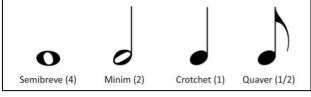
1. Practice drawing the treble clef sign by tracing over the lighter clefs. Then continue by drawing five more yourself

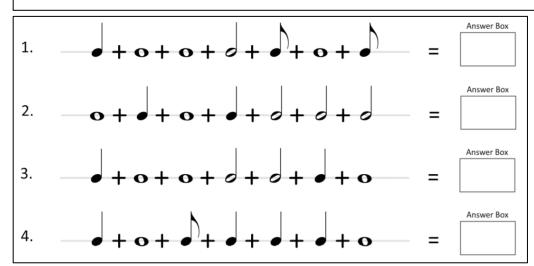


2. Draw the treble clef at the start of the staff and write each note name underneath









## In music, what do the following key terms mean?

- 1. Pitch
- 2. Tempo
- 3. Dynamics
- 4. Melody
- 5. Rhythm