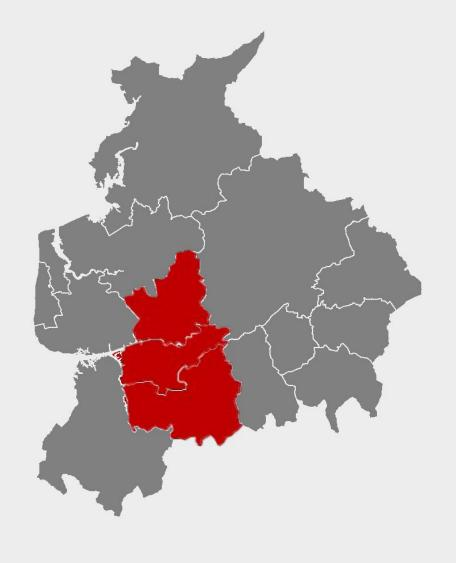


Work and job opportunities in your area











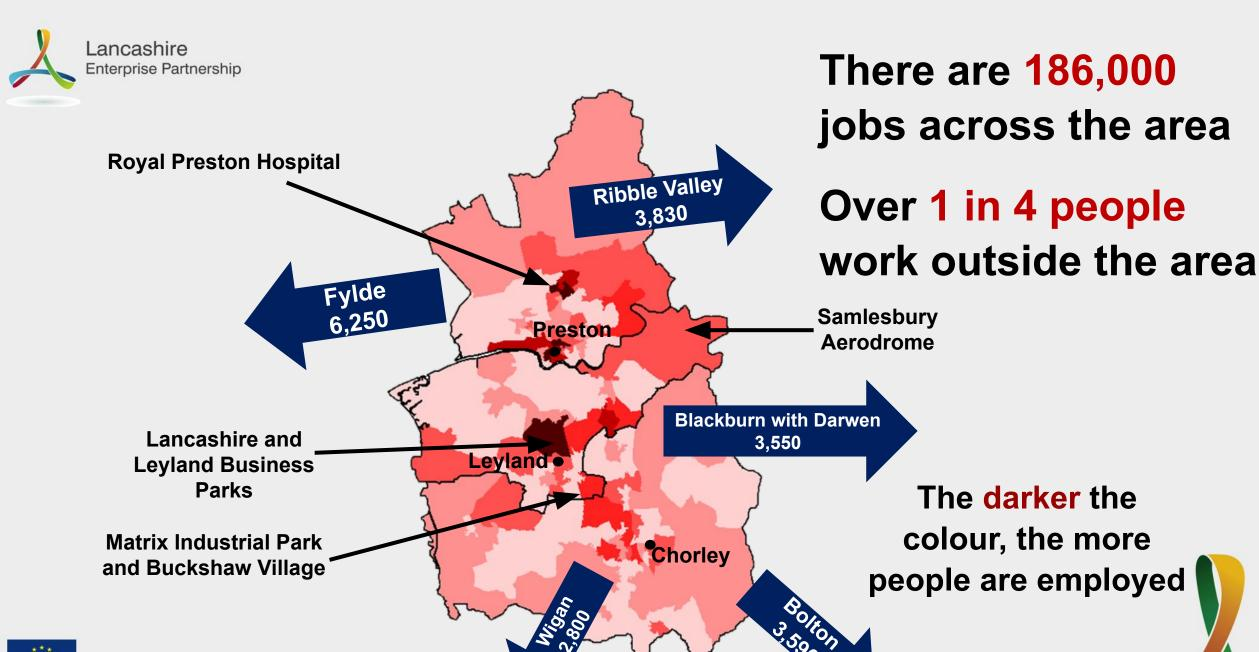






What do you know about the jobs in your local area?

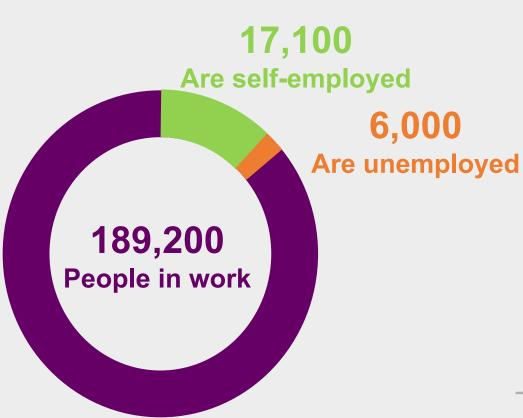






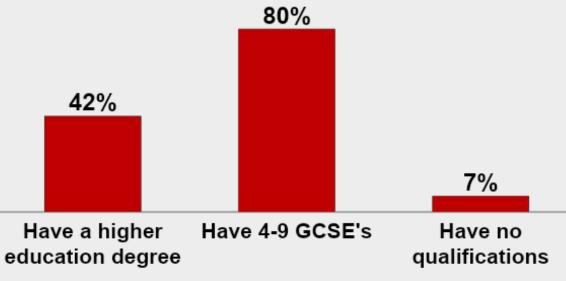


An overview of your area





businesses









The top five industries with the most jobs are:



29,000 JOBS

Financial and Professional Sector



26,000 JOBS

Health and Social Care



22,000 JOBS

Retail (including motor trade)



18,000 JOBS

Construction



18,000 JOBS

Administration and Support







What are some of the businesses in these sectors?

















There are some well known large businesses, but most employ fewer than 10 people



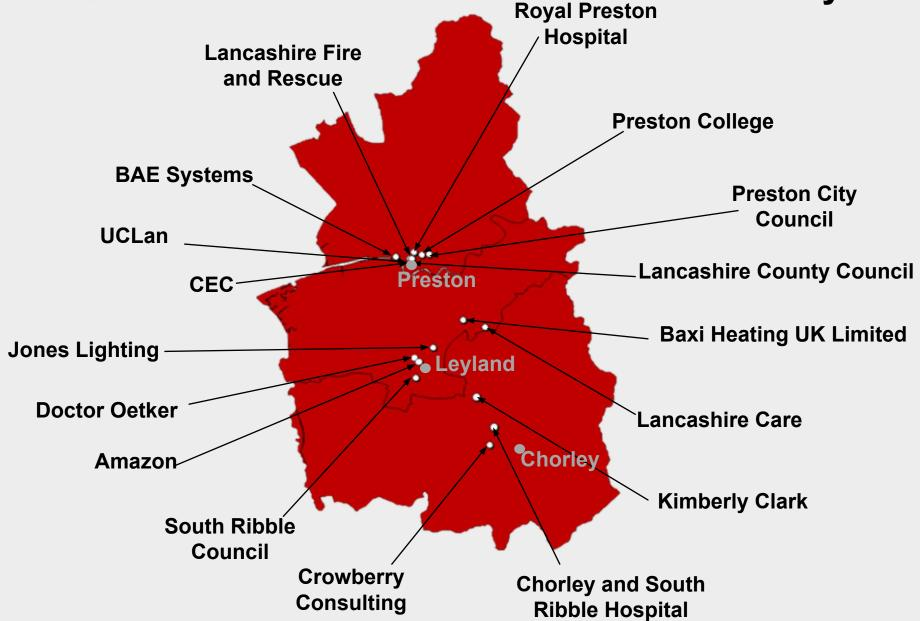
Are small businesses (Employing 10-49 people)








Where are key employers based in your area?







Local employers will need to recruit over 17,100 workers each year over the next decade to meet sector growth and replace those leaving their jobs
























The skills that are highly desired by local employers are:

Time management

Teamwork

Communication

Initiative

Digital skills

Critical thinking and problem solving







Over the next 10 years businesses will be looking for employees with higher qualifications



-810 JOBS Level 2 GCSE 9-4 /NVQ 1



-320 JOBS Level 1 GCSE 3-1 NVQ 1



-690 JOBS

No qualifications







The higher the qualifications you have, the more you can earn

£413 per week



No qualifications

£513 per week



3-1 NVQ 1

£511 per week



Level 2 GCSE 9-4 /NVQ 1

£531 per week



Level / NVQ 3







Living in your area is cheaper than other areas of England



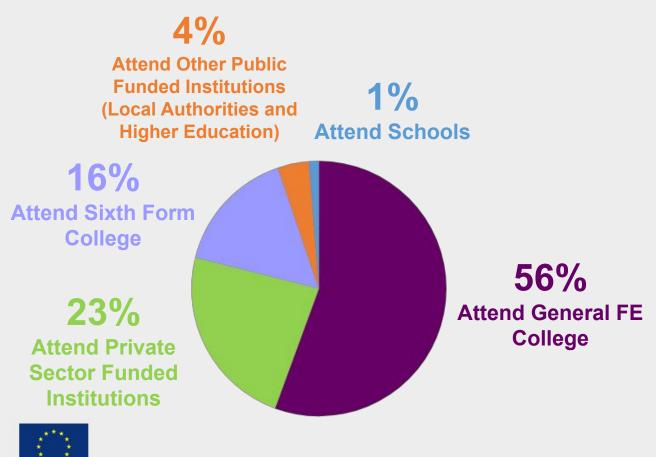
With cheaper house prices across your area, you will be able to save for a house quicker than other areas of England

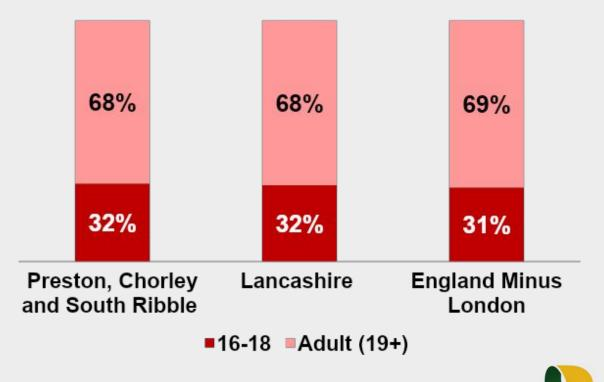


Lancashire Enterprise Partnership

25,370 residents of your area are participating in Further Education (FE)

Data for local FE providers shows...





FE students tend to be younger in your area compared to the rest of England.



There are lots of options for young people finishing education at age 18

64% Carry on in education

Of which...

56%

2%

Go to university Go to college

Into other types of education



18% Go into employment

Of which do an apprenticeship



82%

In sustained education or employment





3.490 People in your area started an apprenticeship in 2018/19

Were under the age of 19 and 2,630 were over the age of 19

The most popular subject areas are:



1,200
Business,
Administration and
Law



960
Health, Public
Services and
Care



500
Engineering and Manufacturing



370
Retail and
Commercial
Enterprise



200
Construction,
Planning and the
Built Environment

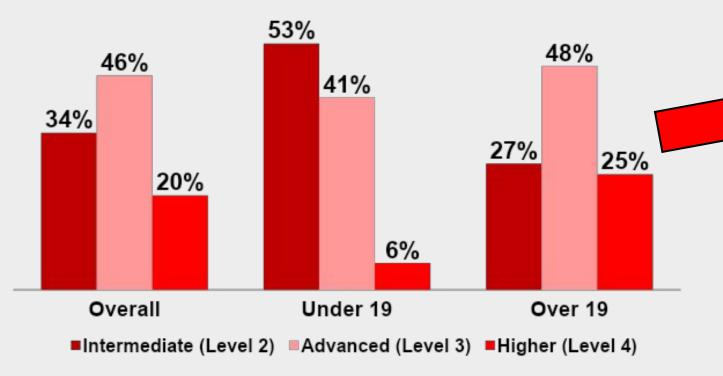


130
Information and Communication









Advanced and higher levels account for 47% of under 19 apprenticeships and 73% of over 19 apprenticeships in your area





For more information

Click this link to go to the corresponding TTWA LMI Report



