

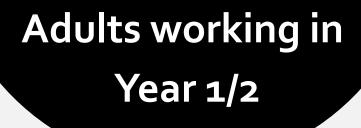
Meet The Teachers

Year 1/2





- Who works with our children?
- What do our children learn?
- How can I help my child at home?





Larch **Teacher: Miss Tod**

Mrs Porter-Smith Mrs Westrup Mrs Churchard

Beech

Teacher:

Miss Gordon

Mrs Porter-Smith Mrs Churchard

Silver Birch

Teacher:

Mrs Hyde

Mrs Porter – Smith Mrs Churchard

Chestnut

Teacher:

Mrs RussellCook

Mrs Porter - Smith

Teaching Assistants:

Mrs Speed Mrs Denly Mrs Westrup **Teaching Assistants:**

Miss Bird Mrs Churchard Mrs Denly

Mrs Barritt Ms Hazelwood

Teaching Assistants: Teaching Assistants:

Mrs Hilton Mrs Barritt





Our Core Christian Values:

Faith, hope and love.

I can do all things through Christ who strengthens me. Philippians 4.13



Our Core Christian Vision:

Working together to be the best we can possibly be.



Our Core School Rules:

Be ready

Be respectful

Be safe



Our Curriculum:

At The Rackham C of E Primary School we offer a knowledge based curriculum that builds on prior learning, knowledge, understanding and skills of all children, whatever their starting points so ensuring progression through each Key Stage.

We offer a broad and balanced curriculum that promotes spiritual, moral, cultural, mental and physical development in order to prepare our children for the opportunities, responsibilities and experiences of life. We promote community cohesion and embed British values.

The curriculum incorporates the statutory requirements of the National Curriculum (2014), experiences and opportunities to best meet the learning and developmental needs of pupils.



Monday	Handwriting 8:45-9:00 English 9:00-9:45 (sensory circuits x2 children 9am)	Phonics(1) Spelling (2) 9:45-10:10	Morning break KS1 10:10- 10:25	Maths inc Multiplication 10:25-11:30	Whole Class Reading 11:30-12:15	Lunch 12:15 - 1:15	My Happy Mind 1:20-1:50 Games 1:50-2:40	Assembly	Class Reader	
Tuesday	Handwriting 8:45-9:00 English 9:00-9:45 (sensory circuits x2 children 9am)	Phonics(1) Spelling (2) 9:45-10:10		Maths inc Multiplication 10:25-11:30	Whole Class Reading 11:30-12:15		Science 1 1:20-2:05 Music 2:05-2:40	Assembly	Class Reader	
Wednesday	Handwriting 8:45-9:00 English 9:00-9:45 (sensory circuits x2 children 9am)	Phonics(1) Spelling (2) 9:45-10:10		Maths inc Multiplication 10:25-11:30	Whole Class Reading 11:30-12:15		PSHE 1:20-1:50 Art/DT 1:50-2:40	Assembly	Class Reader	
Thursday	Handwriting 8:45-9:00 English 9:00-9:45 (sensory circuits x2 children 9am)	Phonics(1) Spelling (2) 9:45-10:10		Maths inc Multiplication 10:25-11:30	Whole Class Reading 11:30-12:15		Science 2 1:20-2:05 History/ Geography 2:05-2:40	Assembly	Class Reader	
Friday	Handwriting 8:45-9:00 English 9:00-9:45 (sensory circuits x2 children 9am)	Phonics(1) Spelling (2) 9:45-10:10		Maths inc Multiplication 10:25-11:30	Whole Class Reading 11:30-12:15		RE 1:20-1:45 PE (hall free from 1:45 - 2:35)	Assembly	Class Reader	





PE kit:

- Plain tracksuit: navy, grey, black (Outside Games)
- Plain white or red t-shirt (or with school logo)
- Plain shorts (Must be worn for gymnastics)
- Please no fashion or sporting logos, sequins, multicoloured tops
- Hair must be tied up
- Earrings must be taken out





Assessment

- Summative and formative
- Moderated internally, by subject leads and across the cluster
- At the end of the year, for each core subject (reading, writing, maths) you will be told that your child is:
- Pre Key Stage
- Working towards Age Related Expectations (WTS)
- Working at Age Related Expectations (ARE)
- Working at Greater Depth (GDS)

Writing in Year 1



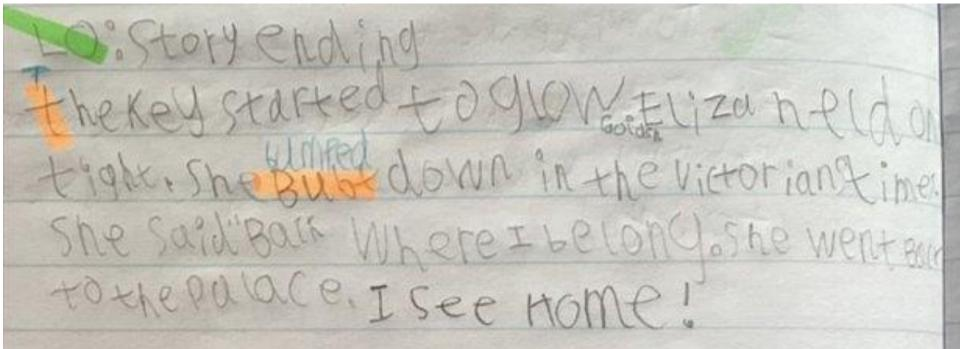
Year 1

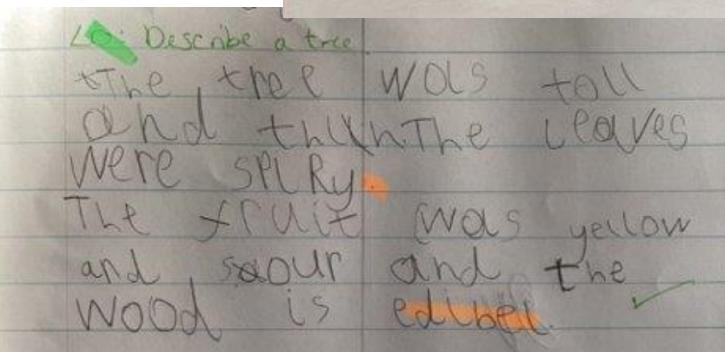
Working at the expected standard

The pupil can, after discussion with the teacher:

- read own writing aloud clearly for others to hear and discuss
- orally rehearse sentences and sequence them to form short narratives
- join words and clauses with the conjunction 'and'
- use past, present and future accurately in speech and begin to incorporate these in their writing
- demarcate many sentences using a capital letter and a full stop, question mark or exclamation mark
- spell some Y1 common exception words* and the days of the week
- segment spoken words into phonemes and represent these by graphemes, spelling many words in a phonically-plausible way
- form many letters and digits correctly, with some difference between upper and lower-case letters
- use spaces between words.

Year 1 writing





Writing in Year 2



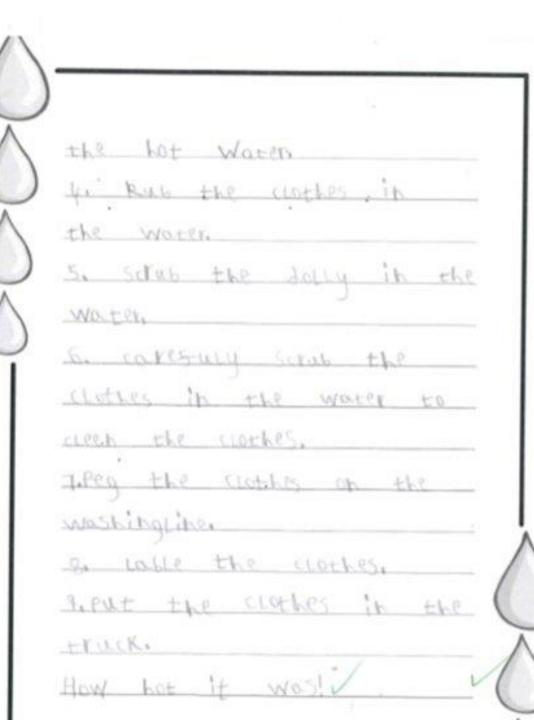
Working at the expected standard

The pupil can, after discussion with the teacher:

- write simple, coherent narratives about personal experiences and those of others (real or fictional)
- write about real events, recording these simply and clearly
- demarcate most sentences in their writing with capital letters and full stops, and use question marks correctly when required
- use present and past tense mostly correctly and consistently
- use co-ordination (e.g. or / and / but) and some subordination (e.g. when / if / that / because) to join clauses
- segment spoken words into phonemes and represent these by graphemes, spelling many of these words correctly and making phonically-plausible attempts at others
- spell many common exception words*
- form capital letters and digits of the correct size, orientation and relationship to one another and to lower-case letters
- use spacing between words that reflects the size of the letters.

Working at greater depth

1/ Will Eith January 2023 Year 2 Do you want to know writing LOW VICTORIONS WOSH Their Clotkers what you keel! Wooden EUG 90177 Washlear Mangel Tipe our beds: iron I. Heat the rold water. a four the Lot water into the big Woolen tub. 3. STOLE THE SOUR into



Pupil(s) are beginning to independently apply their knowledge and skills:

To blend sounds in unfamiliar words using the GPCs that they have been taught.

To respond speedily, giving the correct sound to graphemes (letters or groups of letters) for all of the 40+ phonemes.

To read common exception words, noting unusual correspondences between spelling and sound and where these occur in words.

To read words containing taught GPCs.

To read words containing -s, -es, -ing, -ed and -est endings.

To read words with contractions (for example, I'm, I'll, we'll).

To read texts that are consistent with their developing phonic knowledge accurately that do not require them to use other strategies to work out words.

To re-read texts to build up fluency and confidence in word reading.

To continue to demonstrate a pleasure in reading and a motivation to read.

To link what they have read or hear read to their own experiences.

To listen and discuss a wide range of fiction, non-fiction and poetry at a level beyond that at which they can read independently.

To retell familiar stories in increasing detail.

To recite simple poems by heart.

To discuss word meaning and link new meanings to those already known.

To check that a text makes sense to them as they read and to self-correct.

To predict what might happen on the basis of what has been read so far.

To begin to make simple inferences.

To discuss the significance of titles and events.

To join in discussions about a text, take turns and listen to what others sau.

Reading in year 1



In Year 1 / 2 we encourage children to read every day. Short bursts may prove to be incredibly beneficial and help your child to progress. Asking your child open and closed questions about what they have read is a great why improve their comprehension skills.

Reading in year 2



Working at the expected standard

The pupil can:

- read accurately most words of two or more syllables
- read most words containing common suffixes*
- read most common exception words*

In age-appropriate¹ books, the pupil can:

- read most words accurately without overt sounding and blending, and sufficiently fluently to allow them to focus on their understanding rather than on decoding individual words²
- sound out most unfamiliar words accurately, without undue hesitation

In a book that they can already read fluently, the pupil can:

- check it makes sense to them, correcting any inaccurate reading
- answer questions and make some inferences
- explain what has happened so far in what they have read

The comprehension tasks in the CGP books will also help your child to keep improving their reading skills.

Number - Number and Place Value I can:

count to and across 100, forwards and backwards, beginning with 0 or 1, or from any given number.

count, read and write numbers to 100 in numerals; count in multiples of twos, fives and tens.

given a number, identify one more and one less.

identify and represent numbers using objects and pictorial representations including the number line, and use the language of: equal to, more than, less than (fewer), most, least.

read and write numbers from 1 to 20 in numerals and words.

Number - Addition and Subtraction I can:

read, write and interpret mathematical statements involving addition (+), subtraction (-) and equals (=) signs.

represent and use number bonds and related subtraction facts within 20.

add and subtract one-digit and two-digit numbers to 20, including zero

solve one-step problems that involve addition and subtraction, using concrete objects and pictorial representations, and missing number problems such as 7 = -9.

Number - Multiplication and Division I can:

solve one-step problems involving multiplication and division, by calculating the answer using concrete objects, pictorial representations

Maths in Year 1



Number - Fractions I can: recognise, find and name a half as one of two equal parts of an object, shape or quantity. recognise, find and name a quarter as one of four equal parts of an object, shape or quantity. Measurement I can: compare, describe and solve practical problems for: lengths and heights [for example, long/short, longer/shorter, tall/ short, double/half] mass/weight [for example, heavy/light, heavier than, lighter than] given a number, identify one more and one less. capacity and volume [for example, full/empty, more than, less than, half, half full, quarter] time [for example, quicker, slower, earlier, later] measure and begin to record the following: lengths and heights mass/weight capacity and volume time (hours, minutes, seconds) recognise and know the value of different denominations of coins and notes sequence events in chronological order using language [for example, before and after, next, first, today, yesterday, tomorrow, morning, afternoon and evening] recognise and use language relating to dates, including days of the week, weeks, months and years tell the time to the hour and half past the hour and draw the hands

on a clock face to show these times.

Maths in Year 1



Addition and Subtraction

Solve problems with addition and subtraction:

- using concrete objects and pictorial representations, including those involving numbers, quantities and measures;
- applying their increasing knowledge of mental and written methods.

Recall and use addition and subtraction facts to 20 fluently, and derive and use related facts up to 100.

Add and subtract numbers using concrete objects, pictorial representations, and mentally, including:

- · a two-digit number and ones;
- · a two-digit number and tens;
- · two two-digit numbers;
- · adding three one-digit numbers.

Show that addition of two numbers can be done in any order (commutative) and subtraction of one number from another cannot.

Recognise and use the inverse relationship between addition and subtraction and use this to check calculations and solve missing

Maths in Year 2



Number and Place Value

Count in steps of 2, 3, and 5 from 0, and in tens from any number, forward and backward.

Recognise the place value of each digit in a two-digit number (tens, ones).

Identify, represent and estimate numbers using different representations, including the number line.

Compare and order numbers from 0 up to 100; use <, > and = signs.

Read and write numbers to at least 100 in numerals and in words.

Use place value and number facts to solve problems.

Multiplication and Division

Recall and use multiplication and division facts for the 2, 5 and 10 multiplication tables, including recognising odd and even numbers.

Calculate mathematical statements for multiplication and division within the multiplication tables and write them using the multiplication (*), division (÷) and equals (=) signs.

Show that multiplication of two numbers can be done in any order (commutative) and division of one number by another cannot.

Solve problems involving multiplication and division, using materials, arrays, repeated addition, mental methods, and multiplication and division facts, including problems in contexts.

Fractions

Recognise, find, name and write fractions $\frac{1}{3}$, $\frac{1}{4}$, $\frac{2}{4}$ and $\frac{3}{4}$ of a length, shape, set of objects or quantity.

Write simple fractions, for example, $\frac{1}{2}$ of 6 = 3 and recognise the equivalence of $\frac{2}{4}$ and $\frac{1}{2}$.

Measurement

Choose and use appropriate standard units to estimate and measure length/ height in any direction (m/cm); mass (kg/g); temperature (°C); capacity (litres/ml) to the nearest appropriate unit, using rulers, scales, thermometers and measuring vessels.

Compare and order lengths, mass, volume/ capacity and record the results using >, < and =.

Recognise and use symbols for pounds (£) and pence (p); combine amounts to make a particular value.

Find different combinations of coins that equal the same amounts of money.

Solve simple problems in a practical context involving addition and subtraction of money of the same unit, including giving change.

Compare and sequence intervals of time.

Tell and write the time to five minutes, including quarter past/to the hour and draw the hands on a clock face to show these times.

Know the number of minutes in an hour and

Maths in Year 2



Maths in Year 2



Statistics

Interpret and construct simple pictograms, tally charts, block diagrams and simple tables.

Ask and answer simple questions by counting the number of objects in each category and sorting the categories by quantity.

Ask and answer questions about totalling and comparing categorical data.

Geometry - Position and Direction

Order and arrange combinations of mathematical objects in patterns and sequences.

Use mathematical vocabulary to describe position, direction and movement, including movement in a straight line and distinguishing between rotation as a turn and in terms of right angles for quarter, half and three-quarter turns (clockwise and anticlockwise).

Assessment



- Year 1
- Phonics screening summer term



Assessment

- Year 1
- •Phonics screening summer term



How you can help at home

- Spellings practice
- Reading records
- Homework





Each week your children will be given homework on a Friday which should be uploaded to Tapestry by the following Wednesday.

CGP homework books which will be sent home to you are not expected to be brought into school.

Communication

THE RACKHAM
C OF F PRIMARY SCHOOL

- Class email
- Office email- office@rackham.cambs.sch.uk
- Make an appointment virtual or real life
- Parent consultations
- Watch what we are up to on Twitter
- Tapestry



Keeping updated





Chestnutclass@rackham.cambs.sch.uk

<u>Silverbirchclass@rackham.cambs.sch.uk</u>

Larchclass@rackham.cambs.sch.uk

Beechclass@rackham.cambs.sch.uk



Thank you for coming! We welcome any general questions.