



Form




Name


We have already discovered the word pitch. Pitch describes how \_\_\_\_\_\_ or \_\_\_\_ a sound is. When we talk about *specific* pitches in music, we use a musical alphabet, it goes like this... c,d,e,f,g,a,b,c.

## The stave:

1) Draw a neat line of treble clefs on the stave.




2) Write in the notes in the spaces and label them.



3) Make up your own rhyme to help you remember the notes on the lines.

Е	G	В	D	F

4) Now write in the notes on the lines and label them.



5) Write the whole musical alphabet onto the stave, using the example in the information booklet as a guide to help you.



6) Design a poster which shows both the names of the notes in the spaces (FACE) and the names of the notes on the lines (using your own rhyme in question 3 above) clearly and could help a Primary School pupil in learning the correct notes in the treble clef.