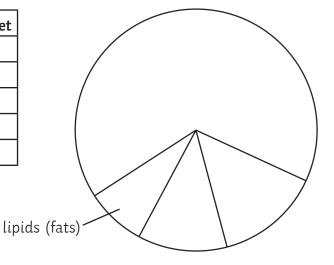
Name:	Class:	Date given:
		Date due in:

## Nutrition

1. Use the information in the table to complete the pie chart. [4]

Nutrient group	Recommended % of diet
Carbohydrates	33
Lipids (fats)	8
Protein	12
Fruit and vegetables	33
Dairy	14



2. Match the foods to their main nutrient content . [3]



carbohydrates

calcium (minerals)

fats

protein

Have a look at the nutrition label below, taken from a yoghurt.

Nutrition information			
Typical values	Per Serving	% based on GDA for women	
Energy	320kJ 76 kcal	3.8%	
Protein	6.1g	13.6%	
Carbohydrates of which sugars	8.6g 8.6g	3.7% 9.6%	
Fat of which saturates	1.9g 1.1g	2.7% 5.5%	



3a.	Peter is an athlete. He requires 15,500 kJ / day. What percentage of his recommended daily energy intake is the yoghurt? [2]	
3b.	Paula is an average woman. What percentage of her recommended daily energy intake is the yoghurt? [2]	_ %
4.	What might happen to Paula is she regularly exceeds her GDA? [1]	

## **Learning Outcomes** (tick if achieved)

Q1,2	Content of a healthy diet.	
φ3	Calculations of energy requirements in daily diet.	
Q4	Describe affects of dietary imbalances.	

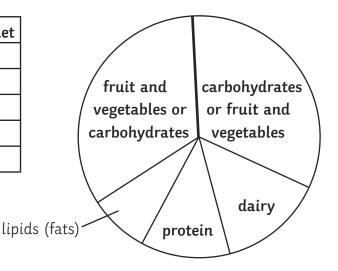




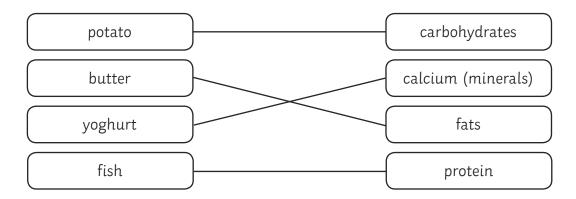
## Nutrition **Answers**

1. Use the information in the table to complete the pie chart. [4]

Nutrient group	Recommended % of diet
Carbohydrates	33
Lipids (fats)	8
Protein	12
Fruit and vegetables	33
Dairy	14



2. Match the foods to their main nutrient content . [3]



3a. Peter is an athlete. He requires 15,500 kJ / day. What percentage of his recommended daily energy intake is the yoghurt? [2]

$$320 \div 15500 = 0.02064$$

$$0.02064 \times 100 = 2.064$$

2.1 %

- 3b. Paula is an average woman. What percentage of her recommended daily energy intake is the yoghurt? [2]
  - 3.8% (taken directly from the table)
- 4. What might happen to Paula is she regularly exceeds her GDA? [1]

Become obese (overweight)