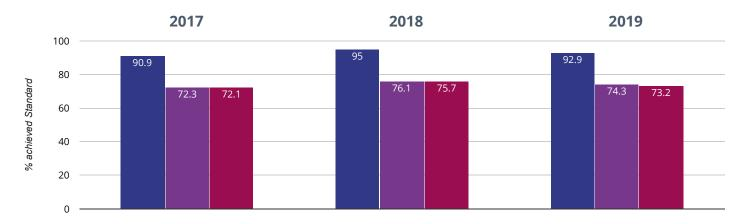
If you have any queries regarding the data within the Real Time Data graphs, please **contact your Local Authori** 

# SEEND CHURCH OF ENGLAND PRIMARY SCHOOL



# Reading - achieved standard



92.9% in 2019

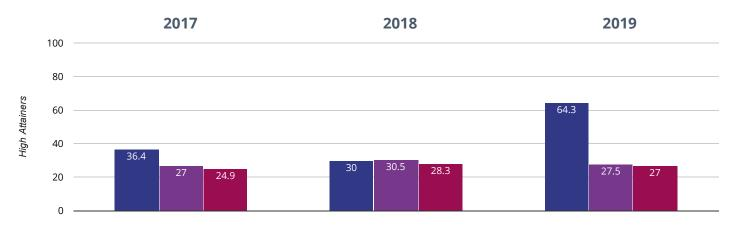
#### 2.1% points drop since 2018

#### 2% points rise since 2017

Seend Church of England Primary School

Wiltshire (197)

### Reading - high attainers



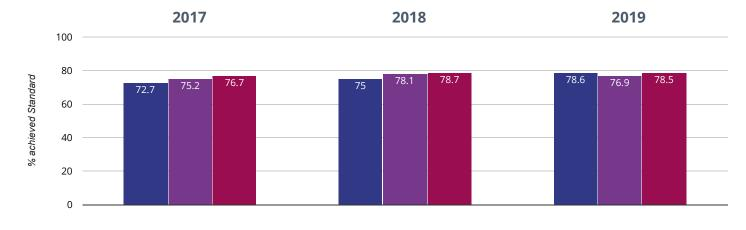
#### 64.3% in 2019



### Beading - average scaled score



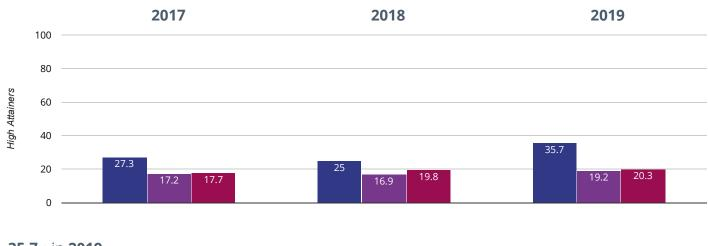
### Writing - achieved standard



#### 78.6% in 2019



## Writing - high attainers



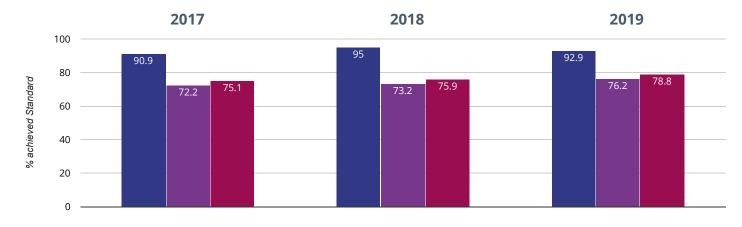
35.7% in 2019

10.7% points rise since 2018

#### 8.4% points rise since 2017

Seend Church of England Primary School Wiltshire (197)

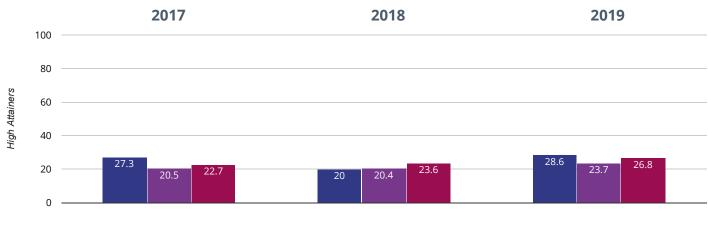
### • Maths - achieved standard



#### 92.9% in 2019



### • Maths - high attainers



28.6% in 2019

8.6% points rise since 2018

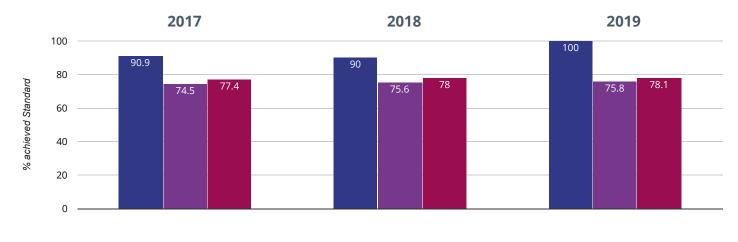
#### 1.3% points rise since 2017

Seend Church of England Primary School Wiltshire (197)

### Maths - average scaled score



### **@** GPS - achieved standard



100% in 2019

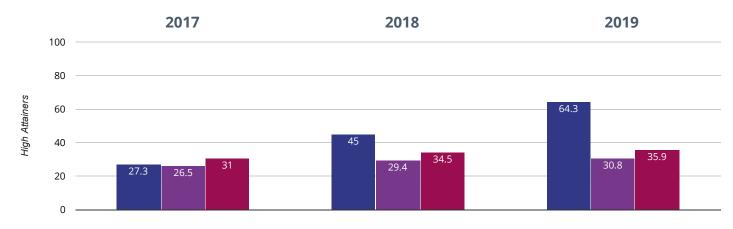
10% points rise since 2018

#### 9.1% points rise since 2017

Seend Church of England Primary School

Wiltshire (197)

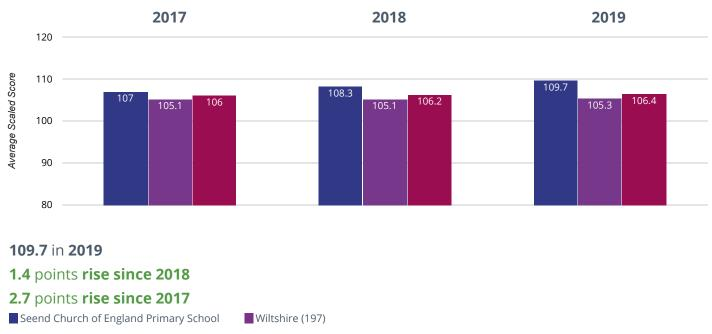
# **GPS** - high attainers



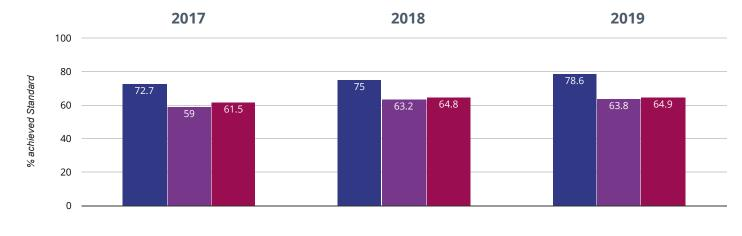
#### 64.3% in 2019



**@** GPS - average scaled score



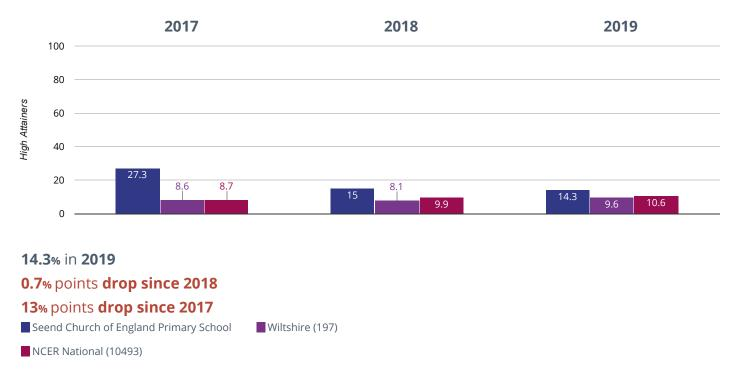
### ሕ RWM - achieved standard



#### 78.6% in 2019



### க் RWM - high attainers



Perspective Lite v.13.0.WM2 | Terms & Conditions | Copyright © Angel Solutions Ltd 2005-2019