





A message from Talk for Writing

TalkforWriting

Dear Teacher/Parent/Carer,

Please donate to Great Ormond Street Hospital Children's Charity if you use these resources.

Welcome to the second batch of 8 home-schooling unit booklets produced by Talk for Writing. We are pleased you seemed to love the first batch. Now we want to raise money for this vital charity.

We think the best way to do this is for people to contribute on a voluntary basis:

• £5 per year group unit

Schools using or sending the link to a unit to their pupils

• £2 per unit

Parents using a unit with their child, if they can afford to do so

These are recommendations only. If you are able to donate more, please do!

DONATE HERE <u>www.justgiving.com/fundraising/talkforwriting</u>

What is Talk for Writing?

- Thousands of schools in the UK, and beyond, follow the Talk for Writing approach to teaching and learning. If you're new to Talk for Writing, find out about it <u>here.</u>
- If you sign up to our newsletter <u>here</u>, you'll be the first to be informed of any new units, resources or training we are running.
- If you are a teacher, *Creating Storytellers and Writers* and *Talk for Writing Across the Curriculum* are the key texts you'll need to understand Talk for Writing. <u>Get them here.</u>

We hope you find the units of use. Please do let us know your feedback via our Facebook page: www.facebook.com/pg/Talk4Writing/reviews/

With best wishes,

Pie Corbett, Founder of Talk for Writing




Talk for Writing Home-school booklet

Meet the

Rhi-swano-zeb-tah

by Maria Richards



© Copyright of Maria Richards and Talk for Writing 2020. Permissions: Sharing the web link / URL to where this booklet sits on the Talk for Writing website with colleagues and parents is encouraged, but no part of this publication should be re-uploaded elsewhere online, reproduced or altered without permission. www.talk4writing.com



Year 5



Meet the Rhi-swano-zeb-tah Year 5 Workbook

By Maria Richards





© Talk for Writing

Welcome to the Rhi-swano-zeb-tah workbook.



Inside you'll find lots of things to work through that will help you with your reading and writing skills and build on the work you do at school.

I'm your explorer and guide, so let's get on with our exciting adventure together!

Stimulus - Where the Wild Things Are

In 1963, Maurice Sendak wrote the picture book **Where the Wild Things Are**. Do you know it? In the story, Max, on the night he wore his wolf suit, went on a magical journey to the land of the Wild Things and became the king of these strange creatures. Eventually, he missed home and made the journey back to his bedroom, where it all began. It's a wonderful story – you can listen to it here and see the wonderful illustrations.

Follow this link to watch the video: https://cutt.ly/6yrU67Z

In the story, there are many strange creatures that have never been seen before. As an explorer, I discover strange creatures all the time on my travels around the world. I have become expert at looking very carefully for animals as some are very good at hiding.



Get Exploring!



Here's a new creature I managed to photograph on my travels to Africa last year. It is the extremely rare Rhiswanozebtah. It is believed to contain DNA from four different animals: rhinos, swans, zebras and cheetahs – which gives it its name.

Now you know it's a mix of **rhi**no plus **swan** plus the **o** of rhino plus the start of **zeb**ra and the end of chee**tah**, you will be able to pronounce it easily!



Credit: created using graphics from Switchzoo.com

I have written a paper about it, using my research, to help you find out more about this wonderful animal. Read on and discover the world of the Rhiswanozebtah!

You can listen to an audio version of the text here https://soundcloud.com/talkforwriting/rhi-swano-zeb-tah/s-VRW2gbiXcMY

The Rhiswanozebtah An information text by Ted Splorer

The Rhiswanozebtah is an extremely rare, flying creature from the subfamily Rhinofelinae.

Rhiswanozebtahs, although uncommon, are easy to identify, as they are a mixture of four distinct animals. They have the head of a rhino, the body of a swan and zebra and the tail of a cheetah. They have a wingspan of 2.8 metres and can grow to over 5 metres in length, which means they are the largest flying creatures since Pterodactyl dinosaurs. Additionally, their skin tends to be covered in feathers but as they get older, the zebra stripes become more prominent. Their tails are covered in fur and their heads are covered in leathery, grey skin. However, juveniles are born completely bold and develop their fur, feathers and colourings when they mature.

Most Rhiswanozebtahs are found across South Africa, although some have been known to inhabit the deepest rainforests of Venezuela. Amazingly, Rhiswanozebtahs like to burrow and therefore make their homes underground. They use their Rhino tusk to gouge the sun-baked soil and tunnel deep down, to create soil cocoons to sleep in. Some have been known to sleep in trees, but only the largest Kapok branches can support their enormous weight. All Rhiswanozebtahs are carnivores and only eat meat. Interestingly, their favourite prey is the Springbok antelope, which they descend on from great heights and then wrestle to the ground. They have also been known to devour many smaller mammals such as African Wild Cats and aardvarks. Furthermore, many will guzzle gallons of water a day and sadly, these creatures can cause huge water shortages during the dry season.


As well as being the largest flying animal in the world, the Rhiswanozebtah is also the most talented. The majority can use their vocal cords to create the most beautiful morning chorus as the sun rises. This is with the exception of the young males. Their voices do not develop until they are 15 years old and some explorers have reported that their calls are high-pitched, squeaky and very unpleasant to listen to. In addition to this, and despite their size, all Rhiswanozebtahs are tremendously agile. They can stand on one leg for long stretches of time, roll and flip whilst running or flying and can balance on narrow branches and cliff edges when surveying for prey.

For many years, scientists have been secretly tracking the Rhiswanozebtahs in the wild and now know that there are only approximately 625 roaming the savannahs and nesting in rainforests. Amazingly, however, there have been rare sightings in other parts of the world, so just maybe, the Rhiswanozebtah will be spotted in a neighbourhood near you in the not-so-distant future.

© Maria Richards 2020



Interests, Questions and Favourites Now you have found out more about the Rhiswanozebtah, what are your thoughts about this animal?



© Talk for Writing

Let's Explore the Words!



Go back through the text and underline any words you don't know the meaning of. Can you find out? Ask an adult, use a dictionary or try using Google.

If you've managed to discover the meaning of any of the words you underlined, list them here. Come back to them at the end of this workbook and see if you still remember them.

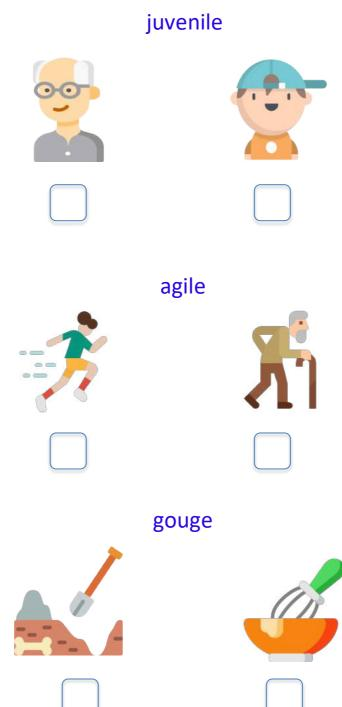
We're going to investigate some of the words from the text together.

Word:	Definition:	
juveniles	Anything young e.g. animals, humans, plants	
prominent	Something that stands out and can be seen easily	
inhabit	To live somewhere	
gouge	To make a rough hole in something	
agile	Moving quickly and easily	
surveying	Looking out for something	
prey	An animal that is hunted by another animal	

Example/Non-example



 \bigstar Using the definitions above, look at the pictures and tick the one that shows an example of the word.



© Talk for Writing



Fill the gaps

★ Fill in the gap below with the correct word from our list to finish the sentence.

* The scales on a giant lion snake act as a warning to

hunters and are very _____.

- Cheetahs stalk a range of ______when they hunt.
- Many Polar bears _____ the North Pole, along with seals.
- Beavers tend to _____ holes into logs to keep

their teeth sharp.



Review Learning

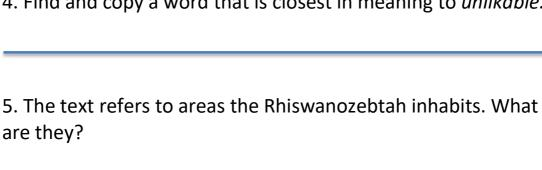
★ What can you remember? <u>Underline</u> the correct definition of the words below.

Does **inhabit** mean 'to live somewhere' or 'to walk through something'?

Does prominent mean to 'be seen' or to 'stand out clearly'?

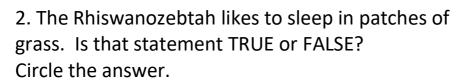
Does **surveying** mean 'to look around for something' or 'to glide along quietly'?

Does being juvenile mean 'being a human' or 'being young'?



4. Find and copy a word that is closest in meaning to *unlikable*.

3. What evidence is there to suggest that the Rhiswanozebtah is agile?



the Rhiswanozebtah?

We're going to answer some comprehension questions about The Rhiswanozebtah.

1. What are the four distinct animals that make up





are they?

6. Look at the table below. Tick the food that the Rhiswanozebtah would eat.

	Would eat	Wouldn't eat
Rabbits		
Cauliflower		
Leaves		
Snakes		
Water buffalo		

7. Why might the Rhiswanozebtah be so rare?

8. Which section of the text tells you about what the Rhiswanozebtah can do? Write the opening sentences of that section below:

9. Give two ways in which the Rhiswanozebtah could be a nuisance.

10. At the end of the text it states:

Amazingly however, there have been rare sightings in other parts of the world, so just maybe, the Rhiswanozebtah will be spotted in a neighbourhood near you in the not-so-distant future.

What might happen if a Rhiswanozebtah did make its home near to where you live? List the things that you might witness as a result of this new creature moving in. Consider all the facts about how it behaves.



Brackets (which always come in pairs) are used to separate off additional information that would interrupt the flow of a sentence or cause confusion if commas were used instead. The information in the brackets is not essential to the meaning of the original sentence.

Here are some examples:

- 1. The Rhiswanozebtah (a very strange creature) likes to live in rainforests.
- 2. The explorers (who have recently returned from Mongolia) are setting off on a new safari tomorrow.



★ Complete the sentences below by adding in some additional information about Rhiswanozebtahs.

The skin of a Rhiswanozebtah is covered in feathers

(which are_____) and fur.

Rhiswanozebtahs live in different places (like

_____) and tend to live alone.

Many young Rhiswanozebtahs (aged_____) can travel

vast distances.

Now try some of your own.



Let's do some Sentence Imitation



★ Try using some sentence patterns from the Rhiswanozebtah report and create new sentences using the same structure.

1. Adverb starters to engage the reader. These can be used when you want to give your reader a really juicy fact:


Amazingly, Rhiswanozebtahs like to burrow and, therefore, make their homes underground.

You can also use these to start your sentence:

- \star Interestingly,
- \star Surprisingly,
- \star Weirdly,
- * Intriguingly,
- ★ Unusually,
- \star Astoundingly

★ Invent some more really juicy facts about the Rhiswanozebtah and start them with an adverb to engage. Be as creative as you like with your inventions. For example:

Weirdly, Rhiswanozebtahs will sleep with one eye open.



2. Additionally plus a fact.

You can add on facts by using sentence signposts that signal addition: for example, additionally, in addition to, also, furthermore and moreover.

Rhiswanozebtahs are large. Additionally, their skin tends to be covered in feathers but, as they get older, the zebra stripes become more prominent.



Add to these sentences by inventing some new facts about the Rhiswanozebtah.

Rhiswanozebtahs like to eat fish. Additionally, ...

Some Rhiswanozebtahs sleep underground. Furthermore,

Most Rhiswanozebtahs can run at a speed of 30 miles per hour. In addition to this, ...



★ Now try some of your own. Invent a statement about the Rhiswanozebtah and then add on to it using any of the add-on sentence signposts above.



Write Away!

Now let's explore your writing! Before we start, let's do some warming up, so we're ready to write really good information.

The Sentence Starter Game

★ First, pick a subject from the boxes below. Colour in the box (to show what you've chosen).

Unicorns	Giants	Mermaids	Vampires	Dragons
Fairies	Robots	Teachers	Ghosts	Trolls

All the sentence starters below use language that you would often find in an information text.

★ Now complete the sentences, using invented facts about your new subject.

The first thing to say about ...

In addition to ...

The most extraordinary thing about ...

It is a little known fact that ...

Normally,

You may not know but ...

Surprisingly, ...

© Talk for Writing

Your Turn!



Now it's your turn to be an author and write an information text. Let's take a look at the 'Appearance' section of the Rhiswanozebtah text. This shows us what it looks like.

Rhiswanozebtahs, although uncommon, are easy to identify, as they are a mixture of four distinct animals. They have the head of a rhino, the body of a swan and zebra and the tail of a cheetah. They have a wingspan of 2.8 metres and can grow to over 5 metres in length, which means they are the largest flying creatures since Pterodactyl dinosaurs. Additionally, their skin tends to be covered in feathers but as they get older, the zebra stripes become more prominent. Their tails are covered in fur and their heads are covered in leathery, grey skin. However, juveniles are born completely bold and develop their fur, feathers and colourings when they mature.



★ Rewrite this paragraph so that it provides information about this Blue-headed iguana:

Using the ideas & sentence patterns from the paragraph above, try out your new appearance ideas. You should be able to write in facts to replace the ones in blue below.

★ Follow this pattern: Start by introducing the creature and why it's easy to identify

Rhiswanozebtahs, although uncommon, are easy to identify, as they are a mixture of four distinct animals.

Blue-Headed Iguanas ...

Next, describe what they look like in detail using the model paragraph below to help you. Try to add on some extra information using a clause like this: ... which means ... (These are known as relative clauses because they help you relate the information.)

They have the head of a rhino, the body of a swan and zebra and the tail of a cheetah. Furthermore, their wingspan reaches 2.8 metres and they can grow to over 5 metres in length, which means they are the largest flying creatures since Pterodactyl dinosaurs.

They have ...

Now, add on some further information about how they look.

Additionally, their skin tends to be covered in feathers but as they get older, the zebra stripes become more prominent. Their tails are covered in fur and their heads are covered in leathery, grey skin.

Additionally,

Finally, give some contrasting information using 'however.'

Mature Rhiswanozebtahs are famous for their thick fur. However, juveniles are born completely bold and develop their fur, feathers and colourings when they mature.



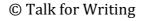
What other rare, not yet discovered, creature could you write about?

★ First, let's create a new animal to explore. If you have access to the Internet, type this into Google:



https://www.switchzoo.com

Here, you can create your own creature by blending zoo animals together. Print off your animal and stick it below. <u>OR</u> you can create your creature yourself. Simply draw into the box below to design a new animal that you might find on land or in the sea.





Get Planning!

★ Use the boxed-up planner to plan your facts. It has the same structure as my text. Make notes or draw pictures.

Name of animal	•
What is it? Introduce the animal	•
Appearance What does it look like?	•
Habitat Where does it live?	•
Diet What does it eat?	•
Talents What can it do?	•
Fascinating fact	•



Are you ready to present your research and write your information text? Then write it, read it and check it! See you at the end!



Well done! Now that you have a written your information, why not publish it? Below are some simple instructions for making a mini- book from a piece of A4 paper.



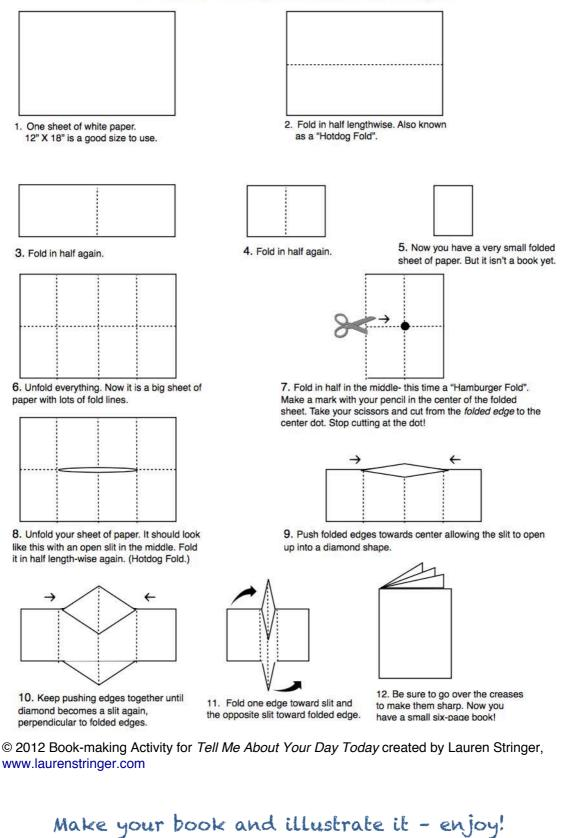
If you have access to the Internet, type this into Google:


https://cutt.ly/QtvAkwq

Here, you can watch a mini-book being made and follow the instructions.

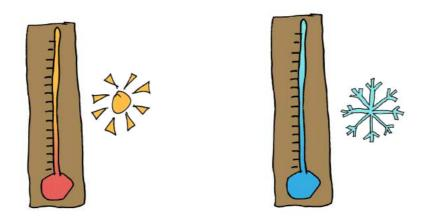
Or try this:

How to Make a Six-Page Book With One Sheet of Paper!





I would rate my journey through this booklet (tick hot or cold):







© Maria Richards for Talk for Writing.

Maria Richards, former teacher and National Strategy Literacy Consultant, now works with Talk for Writing to help schools develop the approach.

Template design by Maria Richards Edited by Julia Strong Prepared for online distribution by Nick Batty

To find out more about Talk for Writing, visit www.talk4writing.com.

Thanks to Lauren Stringer, the creators of Switchzoo.com and all the authors of graphics from Flaticon.com, including Freepix, Smashicons, and Becris and Valeria from Pexels.com, for sharing their content.

Thanks to Jon Ralphs for the cartoons: jonralphs.com

Sharing this resource and copyright information

This resource is subject to copyright. All materials herein, texts, template and supporting resources are copyright to Maria Richards & Talk for Writing. They are to be used to support children/staff/parents in home and school learning only and are not for commercial gain. Sharing the web link/URL to where this booklet sits on the Talk for Writing website with colleagues and parents is encouraged, but no part of this publication should be re-uploaded elsewhere online, reproduced or altered without permission.

