Year 1 Home Learning Ideas 18.05.20

RE: Reconciliation: Being Sorry

 $\stackrel{\wedge}{\swarrow}$

☆

☆

☆ ☆

 $\stackrel{\wedge}{\swarrow}$

☆

☆

☆

★

 $\stackrel{\wedge}{\swarrow}$

This week we start our new RE Topic: Being Sorry

Read "I'm Sorry" by Sam McBratney, or watch this video of the story: https://www.youtube.com/watch?v=oFxvzcltljU

I'm Sorry

Think about these questions:

- How do you think the boy and the girl feel?
- What choices has the girl made?
- What good choices have you made?
- How did you feel?
- What happens when you make a wrong choice?
- How did you feel?

Science: Work scientifically to explore evergreen and deciduous plants.

Recall how trees change during the different seasons.

- Think about why some trees lose their leaves in autumn.
- Do all trees lose their leaves in autumn?
- Remember Christmas trees? These are still green in winter. Why do you think this is?

Watch this video: https://www.bbc.co.uk/teach/class-clips-video/science-ks1-ks2-ivys-plant-workshop-are-plants-the-same-all-year-round/zdvct39

Go outside and collect leaves. Try to include pine needles, holly and other evergreen tree leaves. What is different about them?

Maths: This week we will complete some work on measurements You will need a ruler or a tape measure.

- Compare length and height
- Measure length using non-standard and standard units


Watch the BBCBitesize Daily Maths Lessons:


https://www.bbc.co.uk/bitesize/tags/zjpqqp3/year-1-and-p2-lessons/1


Don't forget there are resources for Year 1 on the White Rose Maths Home Learning website:

https://whiterosemaths.com/homelearning/year-1/

Watch the 5 videos to watch which teach key concepts. Worksheets to support these will be uploaded to our school website on Monday but working practically with a ruler to measure objects is a really important step in your learning.







If it is not possible for you to print these, please talk through the questions and answer verbally with your parent.

English:

☆

☆

☆

☆

 $\stackrel{\wedge}{\swarrow}$

 $\stackrel{\wedge}{\swarrow}$

☆

☆☆

☆

☆

 $\stackrel{\wedge}{\swarrow}$

Writing:

- Writing sentences using 'and' to join ideas.
 Imagine you live deep in the ocean. Write three sentences explaining what you can see. Try to use the word 'and' in each sentence.
 - Here is an example: I can see a whale and some seaweed. Follow this lesson on BBCBitesize (Dated 12th May) for ideas: https://www.bbc.co.uk/bitesize/articles/zhmwqp3
- Write a postcard (this could be linked to your Geography lesson about Asia. Imagine you've been to China. Write a postcard explaining what it was like there)
- Ready for a longer writing challenge? Write a story: Rewrite
 the story of Jack and the Beanstalk. Listen to the story:
 https://www.bbc.co.uk/teach/class-clips-video/english-ks1-jack-and-the-beanstalk-home/zff42sg
 This version of the story is told in chapters so you can write a chapter of the story each day.

Reading:

Continue to read regularly. If you have access to the internet, Oxford Owl has free eBooks for your child to access that match their reading abilities: https://www.oxfordowl.co.uk/for-home/find-a-book/library-page/

Phonics & Spelling:

RWI are streaming lessons on YouTube. Check them out here: https://www.youtube.com/channel/UCo7fbLqY2oA cFClq9GdxtQ

Look out for the resources marked "new" on their website: https://home.oxfordowl.co.uk/reading/reading-schemes-oxfordlevels/read-write-inc-phonics-quide/#set2 **Geography:** *Investigate places*

Find out key facts about Asia.

Which countries make up Asia? Can you find them on a map?

Learn about Shanghai - its culture, buildings and transport including an introduction to the country of China and the wider continent of Asia.

Use these videos to help you: https://www.bbc.co.uk/bitesize/articles/zbpm6v4



Find out about the animals that live there. Choose your favourite animal to find out more about. You might to start with Pandas: https://www.youtube.com/watch?v=VNxx8jVEm31

Draw a picture of your animal and write down 5 facts about it.

PSHE: Mental Health Awareness Week

This week is Mental Health Awareness Week. What have you been doing to take care of your mental health?

Check out the 7 days of kindness resource that is on our school website.

