

Key Vocabulary	YEAR 3 Energy PENTECOST – SERVING		
fire			
wind	Christians believe that the gift of the Holy Spirit within them gives them energy and the		
power	power to live the way of Jesus. The symbols used for the Holy Spirit – wind and fire – are		
energy	symbols of power and energy. At Pentecost, the disciples were filled by the gifts of the		
gifts,	Holy Spirit and went out courageously to carry the Gospel of Jesus to the whole world.		
Holy Spirit	Children will know and understand:		
wisdom	The energy of fire and wind		
understanding	The wonder and power of the Holy Spirit		
right judgement	See the Background Notes for Parents		
courage	Week 1 – Think about the power of fire and wind. Use the Flame and wind template and		
knowledge	on it write and draw the sounds, the smells, the sights, the feelings you have, the		
awe and wonder	difference it makes to our life, the movement it makes, the warmth or cold it brings .		
reverence	(see attached template)		
Resurrection	Week 2 – Read the story of Pentecost. Retell the story using a storyboard (see attached		
good news	template)		
Holy Spirit	Week 3 – Look at the gifts of the Holy Spirit. How can people use their gifts to serve		
feast	others? Create a simple poster drawing pictures or cutting images from magazines of		
'Share the Gospel'	people showing these gifts to others in their everyday lives (see attached template)		
mission	Week 4 - Celebrate what you have learned with a simple liturgy		
'I will be with you'	https://missiontogether.org.uk/pentecost/		
-			
	https://cafod.org.uk/Education/Primary-teaching-resources/Pentecost-primary-resources		

Week 1

The Power of Fire and Wind

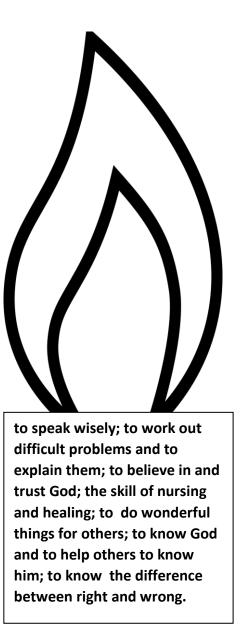




|--|

The Story of Pentecost					

The Gifts of the Holy Spirit



Week 3