
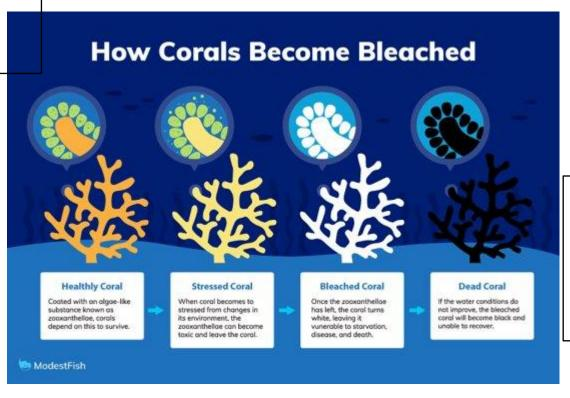
Sea Life









Artist - Vanessa Barragão "Every piece is handmade using discarded textile waste and a variety of techniques, including crochet, latch hook, hand-tufting, embroidery, felting, and knitting




Clay Techniques

Using the grid method add tone using light, medium and dark shades

 Tone: Add shading to your drawings or painting, by using lighter or darker tones, to make them, look 3D •









- •PINCH Use your fingers to pinch and poke a single lump of clay into any shape
- •SLAB Roll the clay into flat sheets (like a pie crust) to cut apart and assemble
- •COIL Roll out long snakes of clay and twist them into coils and shape
- •Scratch and attach- use slip to attach the sections of clay together after you have scratched both parts