

### **Asking Questions**

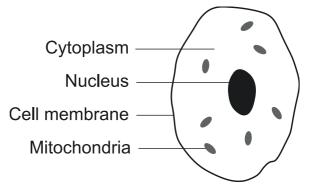
- 1. Science is about
- a. **observing** the world (watching and listening)
- b. **asking questions** about nature and how the world works
- c. coming up with **ideas and explanations** that explain what we see
- d. testing our ideas to see if they are true
- e. using our knowledge and skills to solve problems and improve lives
- 2. A scientific question is one that
  - a. Can be **answered**
  - b. Can be **tested** or measured

### **Staying Safe**

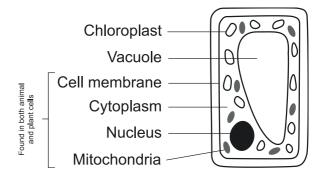
- 3. A **hazard** is something that can cause harm
- 4. A **risk** is the harm that might happen to you or someone else
- 5. A **precaution** is what you do to prevent a hazard from causing harm

# Cells

- 6. Living things are called organisms
- 7. All organisms carry out the 7 **life processes**: movement, respiration, sensitivity, growth, reproduction, excretion and nutrition
- 8. All living things are made of cells
- 9. **Unicellular** organisms are made of only one cell e.g. bacteria
- 10. **Multicellular** organisms are made of many cells e.g. humans
- Animal and plant cells contain a nucleus, cell membrane, mitochondria and cytoplasm



12. Only plant cells contain a cell wall, vacuole, and chloroplasts



- 13. The **nucleus** controls the cells activities because it contains DNA
- 14. The **cell membrane** controls what enters and leaves the cell
- 15. The **cytoplasm** is a jelly-like substance where reactions happen
- 16. The **cell wall** surrounds plant cells and provides strength and support
- 17. The **chloroplasts** are where photosynthesis take place to make food (glucose) for the plant and contain chlorophyll to absorb sunlight
- 18. The **vacuole** contains a liquid that stores substances for the cell and keeps it rigid

# **Specialised Cells**

- 19. Specialised cells have different structures that let them carry out their function
- 20. **Sperm cells:** Their function is to swim to the egg cell for fertilisation. The structure

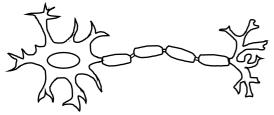




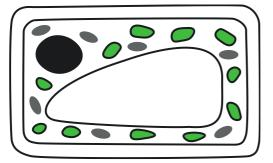
that helps them to do this is a tail for swimming



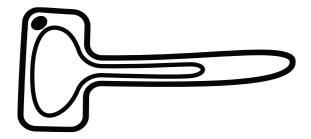
21. **Neurons** (nerve cells): Their function is to send messages to control the body. The structure that helps them to do this is a long axon and connections at the ends



22. **Leaf cells**: Their function is to take in lots of sunlight (for photosynthesis to make food). Their structure helps them to do this as they have lots of chloroplasts

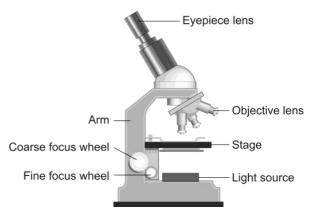


23. **Root hair cells:** Their function is to take in lots of water. To help them to do this, their structure consists of a large surface area to take water in



#### Microscopes

- 24. A microscope is used to make something small appear much larger
- 25. The parts of a microscope are: eye piece lens, stage, objective lenses, handle/arm, light/mirror, coarse focusing wheel, fine focusing wheel



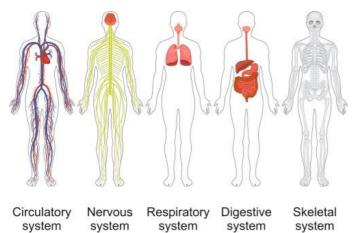
- 26. To calculate the magnification of an image seen under the microscope, this equation can be used:Magnification = eyepiece magnification x objective lens magnification
- 27. The following method should be used to observe something under the light microscope:
- a. Place the specimen under the clips on the stage
- b. Move the objective lenses so that the lowest magnification is facing the specimen
- c. Move the stage up towards objective lens using the coarse focus wheel ensuring that is does not touch it
- d. Place your hand on coarse focus wheel and look through the eyepiece lens
- e. Move the coarse focus wheel slowly away from you so that the stage moves down
- f. When the image becomes clearer, use the fine focus wheel instead and focus the image to make it clear





#### **Cell Organisation**

- 28. A group of the same cells working together is called a **tissue**
- 29. A group of tissues working together for the same function is called an **organ**
- A group of organs working together for the same function is called an organ system
- 31. There are many organ systems in the human body including: respiratory, excretory, nervous, muscular, circulatory, skeletal and digestive



32. Multicellular organisms require organ systems to carry out life processes





