# Welcome to Valley Primary School EYFS Literacy Workshop.

Care ~ Learn ~ Aim High

Be honest ~ Work together

**Enjoy** what we do

Look after what we have

Improve on our previous best

#### What this session is about...

- Giving you an outline of what we do at Valley Primary School in the EYFS in Literacy.
- Unpicking the world of phonics, early reading and early writing.
- Giving you an opportunity to explore and ask questions.
- Sharing some suggestions about how you could support your child at home.

### The Curriculum

#### **Early Learning Goal Reading**

Children read and understand simple sentences. They use phonic knowledge to decode regular words and read them aloud accurately. They also read some common irregular words. They demonstrate understanding when talking with others about what they have read.

#### **Early Learning Goal Writing**

Children use their phonic knowledge to write words in ways which match their spoken sounds. They also write some irregular common words. They write simple sentences which can be read by themselves and others. Some words are spelt correctly and others are phonetically plausible.

# Partnership

# School & Home

# Speaking and Listening (Communication and Language)



Developing attention and concentration



**Enhancing vocabulary** 



Sharing and explaining ideas



Following Instructions



Responding to others and asking questions



Telling stories and imaginative play



### Talk Time



#### At home...

#### What is Talk Time?

We will be focusing a lot on developing vocabulary and language skills in school and we may offer suggestions for you to do the same at home. We will sometimes use a book, picture or scenario as a focus to sit in small groups and just talk.

#### What is phonics?

Phonics is a way of teaching reading and writing. Children are taught to read words by saying the sounds that the letters represent in order. Children can then blend the sounds together to make a word. They are also taught to segment the sounds in the words to write them.

#### Why use phonics?

- The Rose Report (2006)
- Systematic approach to synthetic phonics is producing very good results for reading and writing.
- Year 1 Phonics Screening.

The phonemes are taught in this order: (From the Government publication *Letters and Sounds*)

#### Phase 2:

1. s, a, t, p

2. i, n, m, d

3. g, o, c, k

4. ck, e, u, r

5. h, b, f, ff, l, ll, ss

#### Phase 3:

- j, v, w, x, z, zz, qu
- ch, sh, th, ng, ai, ee, igh, oa, oo
- ar, or, ur, ow, oi, ear, air, ure, er

- **blend** (vb) to draw individual sounds together to pronounce a word, e.g. s-n-a-p, blended together, reads snap
- **cluster** two (or three) letters making two (or three) sounds, e.g. the first three letters of 'straight' are a consonant cluster
- **digraph** two letters making one sound, e.g. sh, ch, th, ph.
- vowel digraphs comprise of two vowels which, together, make one sound, e.g. ai, oo, ow
- **split digraph** two letters, split, making one sound, e.g. a-e as in make or i-e in site
- **grapheme** a letter or a group of letters representing one sound, e.g. sh, ch, igh, ough (as in 'though')
- **grapheme-phoneme correspondence (GPC)** the relationship between sounds and the letters which represent those sounds; also known as 'letter-sound correspondences'
- mnemonic a device for memorising and recalling something, such as a snake shaped like the letter
  'S'
- **phoneme** the smallest single identifiable sound, e.g. the letters 'sh' represent just one sound, but 'sp' represents two (/s/ and /p/)
- **segment** (vb) to split up a word into its individual phonemes in order to spell it, e.g. the word 'cat' has three phonemes: /c/, /a/, /t/
- **VC, CVC, CCVC** the abbreviations for vowel-consonant, consonant-vowel-consonant, consonant-consonant, and are used to describe the order of letters in words, e.g. am, Sam, slam.

- The children are taught to say the sound, recognise the letter and write the letter that makes that sound.
   They also learn the letter name and the alphabet.
- We pronounce the sound only, without adding an 'uuh' (schwa). This helps the children to blend.
- Eventually the children begin to recognise words and read them by sight without using their sounds.

www.youtube.com/watch?v=BqhXUW v-1s



Your turn, Can you use the sounds to read these words:

```
- cat c-a-t
```

- dog d-o-g
- fish f-i-sh
- the ?

Some high-frequency words are irregular, or 'tricky words' as they have letters which are not pronounced with their usual sound, for example:

the my was he

These are the words in the Letters and Sounds Book in children's home learning wallets and should be learnt by sight. We have also included other high-frequency words in these lists to enable your children to move towards becoming fluid readers.

## Phonics Activities











# Reading

## In the classroom...

- Whole class phonics input following Letters and Sounds.
- Whole class shared reading and story times.
- Grouped guided reading.
- Inviting reading areas, inside and out.
- Phonics games and activities as part of our daily provision, both indoor and out.
- Other areas, for example role play are designed to include reading opportunities.
- D.E.A.R.



## D.E.A.R

- D.E.A.R stands for Drop Everything And Read.
- Monthly, on a Friday morning at 9am, you are invited into the classroom to read with your child and others.
  - There is a crèche and other adult family members, such as grandparents are welcome too!

# Reading

#### At home...

- Choose a quiet time when children are focussed and ready.
- Make reading enjoyable read a range of materials, even when out!
- Read it together, encourage them to use their sounds and key words.
- Talk about stories and develop their language.
- Praise them.
- Be a role model!



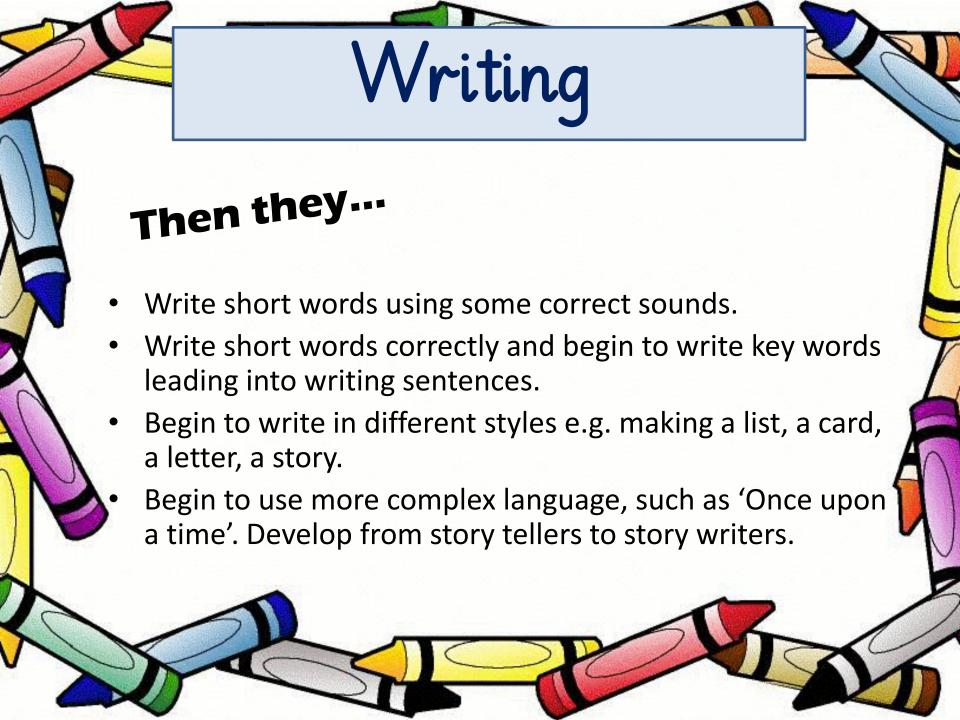
# Reading

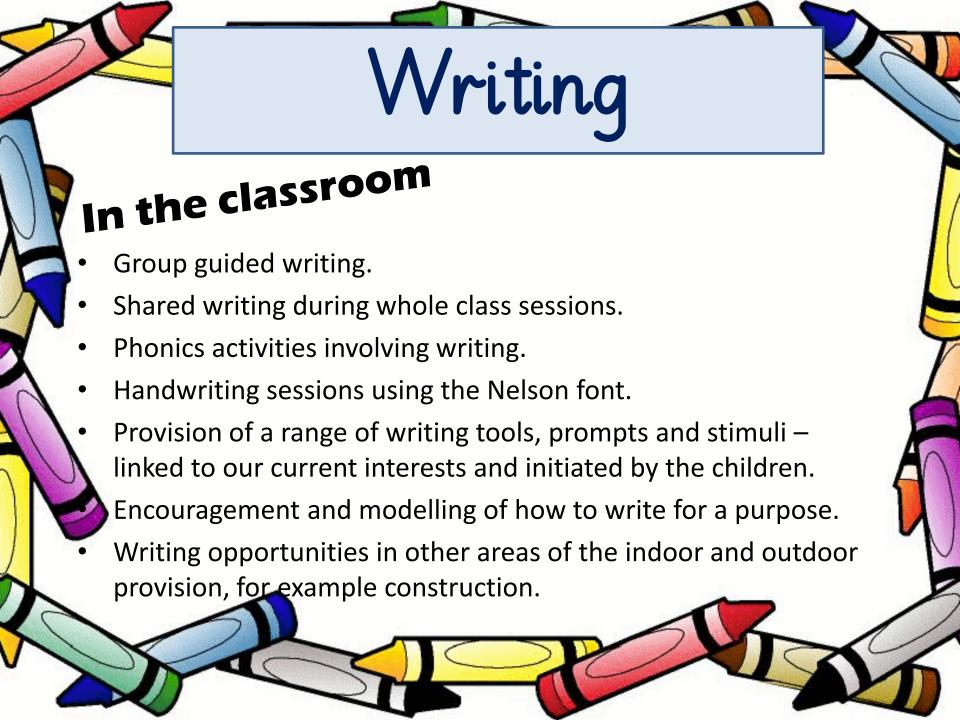
## **Home-School Contact**

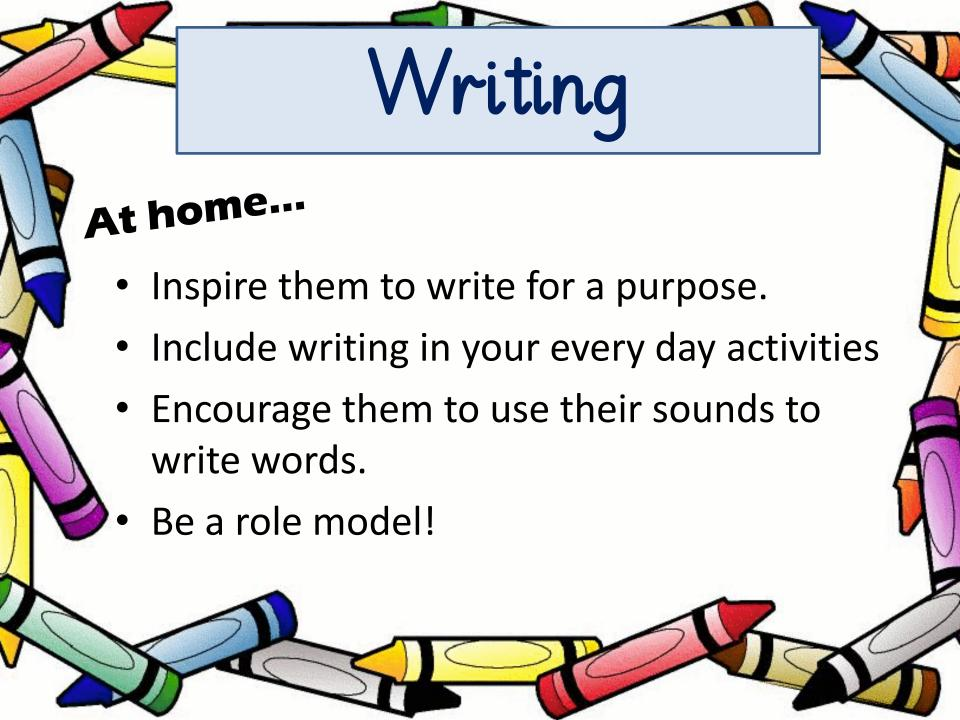
- Reading Response books
- Letters and Sounds Books
- Free choice books

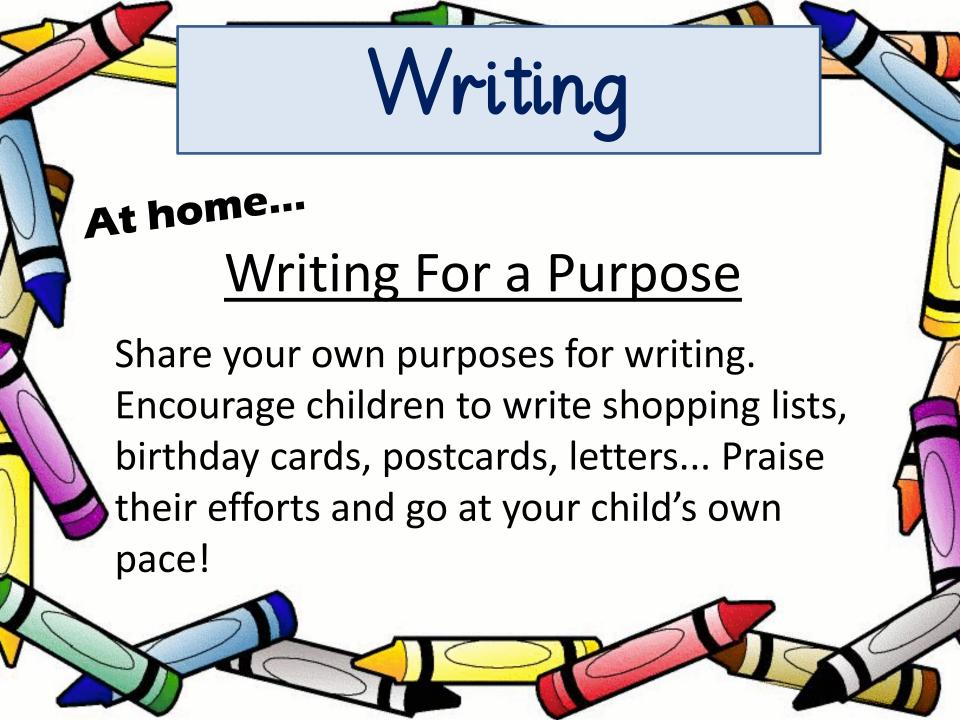




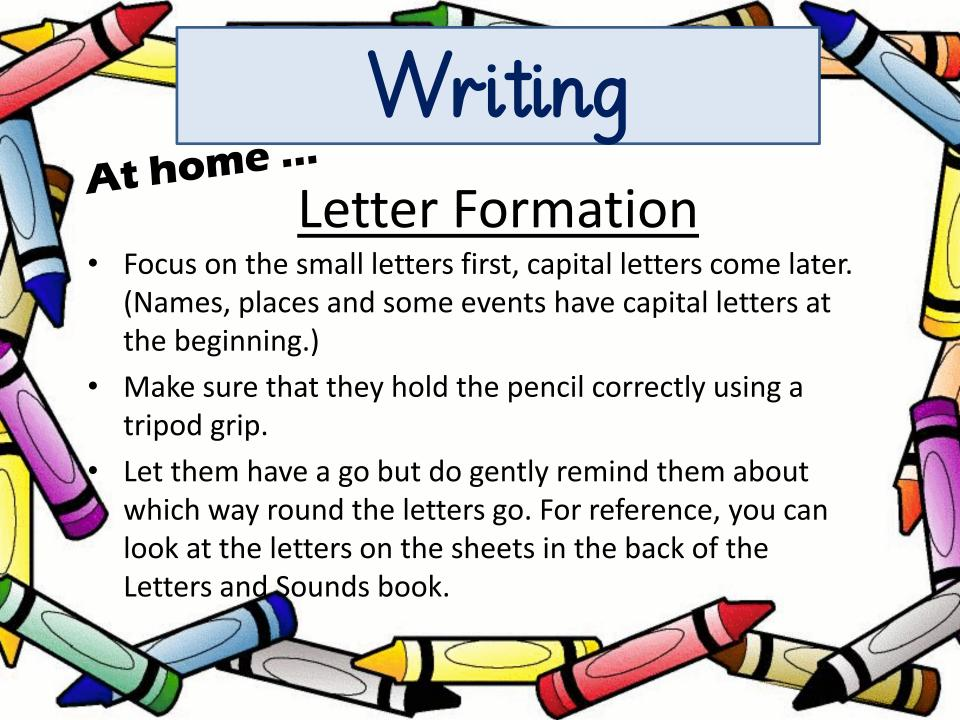












## Useful links

www.oxfordowl.co.uk/reading-owl/find-a-book

www.phonicsplay.co.uk

www.starfall.com

www.bbc.co.uk/schools/wordsandpictures/

www.busythings.co.uk/

www.letters-and-sounds.co.uk

www.ictgames.com

Letters and sounds pronunciation video:



www.youtube.com/watch?v=BqhXUW v-1s

# SO ... DO YOU HAVE ANY QUESTIONS FOR ME?

