

Once you've done it. Iny retrieving the dual coded work. deodusbuy.

and a diagram may work very well with biology or information from a historical period, e.g., The Cold War, of materials. A timeline may work well for remembering Certain types of visuals work very well with certain types

as drawings or diagrams that match the information and When reading your revision guide, think of visuals, such

#### HOW does it work?

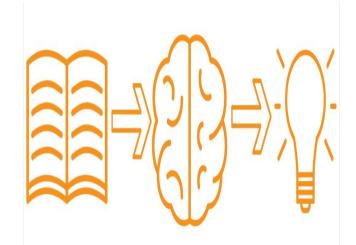
way to study.

Combining these visuals with words is an effective mith visual materials, such as a drawing or diagram. teacher explanation that are then written down, The process of combining verbal materials, e.g.

What is it?

**Dual Coding** 

### **How to Revise**



6 strategies to improve revision and reduce stress





















Culistmas Carol on a Inesday and Sunday. Komeo and Juliet on a Monday and Wednesday and A meek sbiit the topics up over the week, for example Instead of revising Romeo and Juliet continuously for a

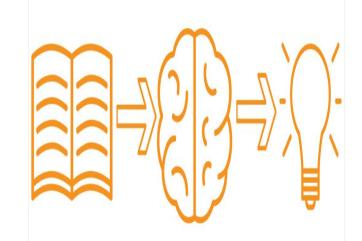
#### How does it work?

topics and study bits at a time. actually better for your memory and recall to split up to completion and then move on to the next, but it's brobably makes sense on some level to study one topic Interleaving is when you mix up what you are studying. It

#### What is it?

Interleaving

### How to Revise



6 strategies to improve revision and reduce stress



wore memorable chunks. go and torgetfing most of it it is spread out in smaller, tevision during the week, but instead of being in one This means that you might have two hours of maths

(MILIN Dreaks in Detween) over the course of the cynuks of revision for three or fours subjects per night Instead plan a revision timetable with small 30 minute

revision at the last minute. Avoid a revision strategy that involves cramming all

#### HOW GOES IT WORK?

remember more of the content and will be lessed cynuks over a period of time. This way you will topic (cramming) it should be spread out in smaller lustead of doing one big chunk revision of a topic

#### What is it?

Spaced Practice

### **Retrieval Practice**

#### What is it?

Retrieval practice means trying to learn the content you have been taught rather than simply re-reading it or highlighting it and hoping for the best, which doesn't work!

#### How does it work?

Make a list of all the information you need to know from each topic in a particular subject, e.g. solutions to desertification on the fringes of a hot desert for geography.

Close your book or revision guide and make a guiz using flashcards or an app, such as Cram..

Try to recall (retrieve) everything you remember.

Go back and check what you remember against your answers.

Repeat, several times, but space the repeats out.





aua nse 11 10 blan your own. writing in English, and pick apart how it was put together det asked, e.g. 9 mark questions in geography or essay Ity to find exemplar answers to questions that you might

examples.

study in different subjects and turn them into concrete Ity and find examples of abstract concepts that you

#### HOW does it work?

peq auq\or banks.

in a river or coastal system where they bounce along the examples: Saltation is the transport of rocks and sediment Intring abstract ideas, such as saltation, into real world

#### What is it?

Concrete Examples

# **Questioning and Elaboration**

#### What is it?

Once you have learnt the information using retrieval practice, you should ask questions of what you have learned and try to find connections between ideas and concepts.

#### How does it work?

Once you've had a few turns at retrieval and can remember the content, why not have a go at asking yourself some questions about it.


For example, instead of just knowing when the Cuban Missile Crisis was you could ask yourself what the long and short term causes of the crisis were...

Why not try this in pairs or a small group to increase the number of questions you can ask of one another.









Timestone with an alkali rock, acidic water reacting Chemical erosion by COLLOSTOU

Once you've done it. Iry retrieving the dual coded

ριοιοάλ οι θεοθιαρυλ. The Cold War, and a diagram may work very well with remembering information from a historical period, e.g. types of materials. A timeline may work well for Certain types of visuals work very well with certain


information and draw it. ency as grawings or diagrams that match the Muen reading your revision guide, think of visuals,

### HOW does it work?

way to study. Combining these visuals with words is an effective with visual materials, such as a drawing or diagram. teacher explanation that are then written down, The process of combining verbal materials, e.g.

What is it?

**Dual Coding** 



Christmas Carol on a Inesday and Sunday. Komeo and Juliet on a Monday and Wednesday and A meek sbiit the topics up over the week, for example Instead of revising Romeo and Juliet continuously for a

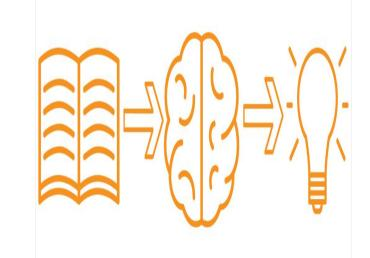
#### How does it work?

topics and study bits at a time. actually better for your memory and recall to split up to completion and then move on to the next, but it's brobably makes sense on some level to study one topic Interleaving is when you mix up what you are studying. It

#### What is it?

Interleaving

### How to Revise



6 strategies to improve revision and reduce stress



wore memorable chunks. go and torgetfing most of it it is spread out in smaller, tevision during the week, but instead of being in one Ivis weans that you might have two hours of maths

(mith breaks in between) over the course of the cynuks of revision for three or fours subjects per night Instead plan a revision timetable with small 30 minute

revision at the last minute. Avoid a revision strategy that involves cramming all

#### HOW GOES IT WORK?

remember more of the content and will be less cynuks over a period of time. This way you will topic (cramming) it should be spread out in smaller lustead of doing one big chunk revision of a topic

### What is it?

Spaced Practice

## **Retrieval Practice**

#### What is it?

Retrieval practice means trying to learn the content you have been taught rather than simply re-reading it or highlighting it and hoping for the best, which doesn't work!

#### How does it work?

Make a list of all the information you need to know from each topic in a particular subject, e.g. solutions to desertification on the fringes of a hot desert for geography.

Close your book or revision guide and make a guiz using flashcards or an app, such as Cram or Quizlet.

Try to recall (retrieve) everything you remember.

Go back and check what you remember against your answers.

Repeat, several times, but space the repeats out.





aud use it to plan your own. writing in English, and pick apart how it was put together det asked, e.g. 9 mark questions in geography or essay Ity to find exemplar answers to questions that you might

examples.

study in different subjects and turn them into concrete Ity and find examples of abstract concepts that you

#### How does it work?

peq auq\or banks.

in a river or coastal system where they bounce along the examples: Saltation is the transport of rocks and sediment Intuing abstract ideas, such as saltation, into real world

#### What is it?

# Concrete Examples

# **Questioning and Elaboration**

#### What is it?

Once you have learnt the information using retrieval practice, you should ask questions of what you have learned and try to find connections between ideas and concepts.

#### How does it work?

Once you've had a few turns at retrieval and can remember the content, why not have a go at asking yourself some questions about it.

For example, instead of just knowing when the Cuban Missile Crisis was you could ask yourself what the long and short term causes of the crisis were..

Why not try this in pairs or a small group to increase the number of questions you can ask of one another.





